# Khuzdar District Education Plan (2016-17 to 2021-22)

### **Table of Contents**

LIST OF ACRONYMS	1
LIST OF FIGURES	3
LIST OF TABLES	4
1 INTRODUCTION	5
2 METHODOLOGY & PROCESS	7
2.1 METHODOLOGY	7
2.1.1 DESK RESEARCH	7
2.1.2 Consultations	7
2.1.3 STAKEHOLDERS INVOLVEMENT	7
2.2 PROCESS FOR PLANS DEVELOPMENT:	8
2.2.1 SECTOR ANALYSIS:	8
2.2.2 IDENTIFICATION AND PRIORITIZATION OF STRATEGIES:	9
2.2.3 FINALIZATION OF DISTRICT PLANS:	9
3 KHUZDAR DISTRICT PROFILE	10
3.1 POPULATION	11
3.2 ECONOMIC ENDOWMENTS	11
3.3 POVERTY & CHILD LABOR:	12
3.4 STATE OF EDUCATION	12
4 ACCESS & EQUITY	14
4.1 EQUITY AND INCLUSIVENESS	19
4.2 IMPORTANT FACTORS	20
4.2.1 SCHOOL AVAILABILITY AND UTILIZATION	20
4.2.2 MISSING FACILITIES AND SCHOOL ENVIRONMENT	22
4.2.3 POVERTY	22
4.2.4 PARENT'S ILLITERACY	22
4.2.5 Alternate Learning Path	23
4.3 OBJECTIVES AND STRATEGIES	24
5 DISASTER RISK REDUCTION	29
5.1 OBJECTIVES AND STRATEGIES	30
6 QUALITY AND RELEVANCE OF EDUCATION	31
6.1 SITUATION	31

6.2 DISTRICT LIMITATIONS AND STRENGTHS	33
6.3 OVERARCHING FACTORS FOR POOR EDUCATION	34
6.4 DISTRICT RELATED FACTORS OF POOR QUALITY	35
6.4.1 OWNERSHIP OF QUALITY IN EDUCATION	35
6.4.2 CAPACITY OF FIELD TEAMS	35
6.4.3 ACCOUNTABILITY MODEL OF HEAD TEACHERS	35
6.4.4 NO DATA COMPILATION AND FEEDBACK	35
6.4.5 CURRICULUM IMPLEMENTATION AND FEEDBACK	36
6.4.6 TEXTBOOKS DISTRIBUTION AND FEEDBACK	36
6.4.7 PROFESSIONAL DEVELOPMENT	36
6.4.8 TEACHERS AVAILABILITY	37
6.4.9 Assessments	37
6.4.10 EARLY CHILDHOOD EDUCATION (ECE)	37
6.4.11 AVAILABILITY AND USE OF LIBRARIES & LABORATORIES	37
6.4.12 SCHOOL ENVIRONMENT	38
6.5 OBJECTIVES AND STRATEGIES	39
	-4
7 GOVERNANCE AND MANAGEMENT	51
7.1 SITUATION	51
7.1.1 GENERAL STRUCTURE	53
7.2 DISTRICT MANDATE	54
7.2.1 KEY PROBLEMS	54
7.3 FINANCIAL SITUATION	56
7.3.1 FINANCIAL MANAGEMENT	60
7.3.2 PRIVATE SECTOR REGULATION	60
7.3.3 MULTIPLE SUPERVISORY BODIES	60
7.4 SCHOOL MANAGEMENT ISSUES	60
7.5 OBJECTIVES AND STRATEGIES	62
ANNEX 1: RESULTS MATRICES	1
ANNEX 1.1: ACCESS AND EQUITY	2
ANNEX 1.2.1 INCLUSIVE EDUCATION ANNEX 1.2.2 DISASTER RISK REDUCTION	7 9
ANNEX 1.2.2 DISASTER RISK REDUCTION ANNEX 1.2: IMPROVING QUALITY EDUCATION	
	10
ANNEX 1.2.1: EARLY CHILDHOOD EDUCATION	25
ANNEX 1.3: GOVERNANCE & MANAGEMENT	29
ANNEX 2: IMPLEMENTATION MATRICES	37
ANNEX 2.1: ACCESS AND EQUITY	38
ANNEX 2.1.1: INCLUSIVE EDUCATION	46
ANNEX 2.1.2: DISASTER RISK REDUCTION (DRR)	48

ANNEX 2.2 : QUALITY EDUCATION	49
ANNEX 2.2.1: EARLY CHILDHOOD EDUCATION	61
ANNEX 2.3: GOVERNANCE AND MANAGEMENT	66

# List of Acronyms

DEO	District Education Officer
EMIS	Education Management Information System
BEMIS	Balochistan Education Management Information System
BISE	Board of Intermediate and Secondary Education
BBISE	Balochistan Board of Intermediate and Secondary Education
NER	Net Enrolment Rate
GER	Gross Enrolment Rate
GPI	Gender Parity Index
ECE	Early Childhood Education
UC	Union Council
PSLM	Pakistan Social and Living Standards Measurement
ASER	Annual Status of Education Report
OOSC	Out Of School Children
PTSMC	Parents Teachers School Management Committee
BEF	Balochistan Education Foundation
NEF	National Education Foundation
ALP	Alternate Learning Path
GIS	Geographic Information System
DRR	Disaster Risk Reduction
BOC	Bureau of Curriculum

BTBB	Balochistan Textbook Board
CPD	Continuous Professional Development
PITE	Provincial Institute of Teacher
GCE	Government Colleges of Elementary Education
DOS	Directorate of Schools
NTS	National Testing Service
B.Ed.	Bachelor of Education
HEC	Higher Education Commission
ICT	Information Commination Technology
ADEO	Assistant District Education Officer
LC	Learning Coordinator
NGO	Non-Government Organization

# List of Figures

Figure 3.1: District Map 10
Figure 4.1: NERs Primary, Middle & Secondary Levels (Public Schools)
Figure 4.2: GPI at Primary, Middle & Secondary Levels (Public Schools)
Figure 4.3: Level Wise OOSC Percentage
Figure 4.4: Level & Gender Wise Out of School Percentage
Figure 4.5: Survival Rate 2013-14 18
Figure 4.6: Transition Rates
Figure 6.1: Bloom's Taxonomy (Revised – 1990)
Figure 7.1: Functional Tiers of the Directorate
Figure 7.2: Functional Tiers of District Education Office
Figure 7.3: 5 years Total Recurrent Budget Trend56
Figure 7.3: Increases in Budgets 2011-12 to 2014-15 57
Figure 7.4: Percentage Increase in Salaries
Figure 7.5: Budget Share for 2014-1558
Figure 7.6: 4 Years High Schools Non Salary Budget Trend 58
Figure 7.7: Total Per Child Cost 2014-15 59
Figure 7.8: Level Wise Per Child Expenditure 59

## **List of Tables**

Table 1.1: Indicators Framework	5
Table 3.1 : Tehils of District Khuzdar	1
Table 3.2: District Population	1
Table 3.3: Public Sector Schools    1	2
Table 3.4: Literacy Rates in the District       1	3
Table 4.1: NER Public Schools       1-	4
Table 4.2: GPI (NER) at Primary, Middle and Secondary Levels (Public Schools)         1	5
Table 4.3: Out of School Children Estimates       1	6
Table 4.4: Survival Rate 2013-14         12	8
Table 4.5: Transition Rates    1	9
Table 4.6: School Availability   2	1
Table 4.7: Teacher Student Ratio   2	1
Table 4.8: Availability of Facilities in Schools	2
Table 5.1: Disaster Hazards    29	9
Table 5.2: Emergency Response Machinery and Equipment	9
Table 6.1: Learning Outcomes - ASER 2014 Findings	2
Table 6.2: District, Provincial & Federal Mandates in Education Quality	3
Table 7.1: District Education Group Composition       5	1
Table 7.2: District Education Authority Composition       5	2

### **1** Introduction

Khuzdar district education sector plan flows from the provincial Balochistan Education Sector Plan (BESP). Many of the strategies in the document derive from the BESP but have been adjusted according to the needs of the district and its position, and limitations, in the governance structure. The aspects of access, equity, quality and governance and management have all been covered.

It appears that district options get most limited in case of quality as most quality related supply institutions are at the provincial level. However, the sector plan emphasizes the need for the district to get more involved, and proactive, approach. Also they need to take more responsibility for quality of the teaching and learning process.

Khuzdar district faces a number of education related challenges in terms of access and quality both. Article 25A of the Constitution of the Islamic Republic of Pakistan has been made the basis of the targets faced by the district. BESP also used the same framework for the provincial indicators. The Article stipulates free and compulsory education for children between ages 5 to 16 as a fundamental right. The Constitution allows each province to prepare its own law for implementation. Government of Balochistan has already passed 'The Right to Free and Compulsory Education Act 2014'. This Act makes the government responsible for bearing all the education-related costs inclusive of stationery, schoolbags, school meals and transport for the children falling in the aforementioned age group. This bill further stipulates that free and compulsory education is imparted to every child regardless of sex, nationality or race in a neighborhood school.

Indicator	Current (%)	Target
NER Primary	61	≈ 100
NER Middle	27	≈ 100
NER Secondary	14	≈ 100
Survival Rate Primary	29	≈ 100
Survival Rate Middle	76	≈ 100
Survival Rate Secondary	92	≈ 100
Transition Rate Kachi to Primary	58	≈ 100
Transition Rate Primary to Middle	59	≈ 100
Transition Rate Middle to Secondary	78	≈ 100

#### Table 1.1: Indicators Framework

Table 1.1 shows the set of indicators for Article 25 A, or more directly, the 'Compulsory Education Act 2014. These cover a wide array. It can be seen that the results cannot be

achieved with a focus on access alone. Quality of education will need to be improved to ensure better survival rates and also increased effort is required in quality early childhood education.

BESP has already indicated this and a provincial policy on ECE has been made. These need to be implemented.

As seen in Table 1.1, above, the required targets for all indicators are 100. The present set of indicators is far below, especially, the NER for secondary. To achieve an NER of 100 for secondary improvements will need to be made right from the beginning of the education cycle. Unless transition and survival rates improve in earlier grades the situation at secondary level will not shift.

The Khuzdar District Education Sector Plan is cognizant of the horizontal and vertical relationships across the various strategies. Where required, these linkages have been mentioned in the sector plan. In addition to the chapter on methodology and implementation, which follows this one, access and equity, quality and governance and management have been covered.

Each chapter discusses the situation and the problem and is followed by a set of objectives and strategies for improvement.

### 2 Methodology & Process

The exercise was drawn on experience gained in the past through the preparation of district EFA plans, as well as Early Childhood Education (ECE) Provincial Plans. Additionally information was gleaned from other sources and a widespread consultative process was launched in each district.

### 2.1 Methodology

Methodology adopted for development of district education sector plan was a blend of desk research and field consultations with relevant stakeholders and key informants.

#### 2.1.1 Desk Research

Desk review involved consulting the BESP, Provincial Education Sector Analysis, District EFA Plans, ECE Policy, District ECE Plans, BEMIS, District budgets (3 to 5 years), population projections, Economic Survey and ASER reports and any other relevant study.

#### 2.1.2 Consultations

It involved qualitative interviews with district officials and relevant stakeholders. The questionnaire for qualitative in-depth interviews were developed on the issues around economic endowments of the districts, linguistic issues, rural and urban divide, gender issues and qualitative issues in education, specific to the district. The consultations helped develop district level priorities. Education providers from private sector and senior educationists in the district were also consulted.

#### 2.1.3 Stakeholders Involvement

Stakeholders involved throughout the processes for development of district plans to gain their commitment. District Education Authorities/Managers, school level personnel, community, district administration, political leadership, PPIU, DOS, CSOs working at district level and other relevant stakeholders regularly involved through consultations. The support from these stakeholders was very crucial for the success of this exercise. Specifically there were initial meetings with district education officials to explain the concept and process, sharing of identified strategies and targets with DOS, PPIU and also districts and divisional officers for their feedback after the prioritization of strategies and target areas and finally before finalization of district plans, the initial drafts will be shared with relevant stakeholders.

#### 2.2 Process for Plans Development:

A three step process was followed for the development of district plan. At the first step sector analysis was conducted followed by identification and prioritization of strategies (picked from within BESP) for the district. District plan was developed using these strategies.



#### 2.2.1 Sector Analysis:

Education sector analysis was conducted for the district. Following set of indicators related to access and quality were proposed for sector analysis.

Access
Out of school children
School Availability Gap
Net Intake Rate (Primary)
Net Enrolment Rate Gap
GPI (GER) & GPI (NER)
Quality
Teachers
Students Teachers Ratio
(Male & Female at School Level)
Survival and Completion Rate
Textbook Dissemination and Feedback
Assessment / Learning Outcomes

Non salary financial allocations, school environment, poverty and opportunity costs was also used as indicators, apart from the indicators in the above table.

District profile was developed at the outset covering district specific context related to socio-economic and ethno linguistic issues, demographics, sources of income. Year, gender and age wise population projections were made. Budgetary allocations to Primary, Middle, High, Higher Secondary schools and Elementary Colleges were analyzed for past 5 years. Education performance was analyzed in terms of access, quality of learning, governance and management and equity to determine the internal efficiency of education system performance of the district. Data analysis was also part of

this exercise to see the trends in key education indicators as mentioned in the above table. Information from Elementary Colleges was also gathered and analyzed. Gender gaps were also analyzed in the process. Information gaps, if identified during the sector analysis, entailed development of strategy for filling these gaps. Estimates were used for sector analysis where there is any information gap and data cannot be obtained.

#### 2.2.2 Identification and Prioritization of Strategies:

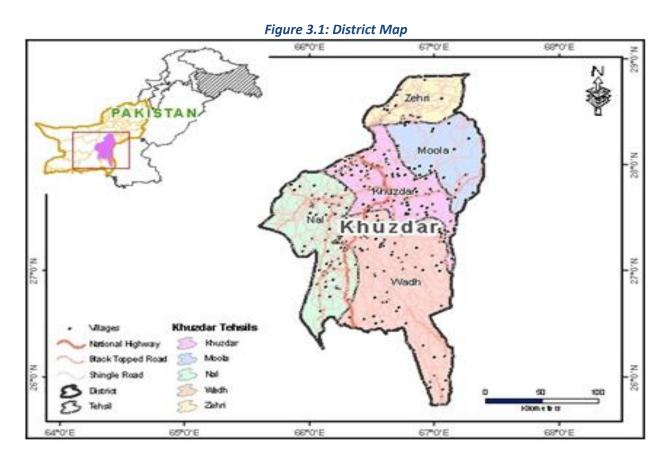
Key strategies were identified based on the sector analysis of the district. Strategies were not devised ab initio rather, as already mentioned, these were taken from the Balochistan Education Sector Plan. The broad priorities, strategies identified in BESP were translated in terms of district level strategies and targets for quality, access, governance and management and equity as applicable, based on the sector analysis results.

#### 2.2.3 Finalization of District Plans:

Based on the identification and prioritization of strategies detailed action plan (Result Matrix and Implementation Matrix) for the district was developed spread over five years. The district plan included specific actions for each prioritized area and target, indicators for implementation and monitoring, a steering and management structure at district level along with reporting mechanism for both the district and provincial levels. Costing of the district plan was carried out using the population projections of the district and financial model of the Balochistan Education Sector Plan.

### 3 Khuzdar District Profile

Khuzdar was separated from Kalat after having district status on March 1, 1974. The district headquarter is in "Khuzdar" town. The district is located in the center of Balochistan, sharing its boundaries in the east with Sindh Province and Jhal Magsi, while Awaran and Washuk Districts are in the west. Lasbela is in the south and Kalat is in north. Khuzdar city is situated on the National Highway that links Pakistan with Iran and Turkey. The terrain of the district consists of mountains and valleys ranging in ground elevation from 64 -2,852 meters above Mean Sea Level (MSL). Main education institution in the district is University of Engineering and Technology, which is located in the suburbs. The university is constructed at the foot-hills. Major ethnic groups residing in the area are Brahvis, Zehri, Sumalani, Mengal, Kalandrani, Mohammad Hasni, Sajdi,Bizenjo,Nichari, Qambrani, Pandrani, Mirwani, Rekizai, Gurgnari, Jattak, Rodeni and Sasoli. Brahvi, Balochi and Sindhi are the major languages of Khuzdar. The district is spread over an area of 31,100 square kilometers (1998 Census).



Administratively the district has been divided into five tehsils and 34 union councils.

Table 3.1 : Tehils of District Khuzdar								
Tehsils and Union Councils of District Khuzdar								
Tehsils	Tehsils Khuzdar Moola Naal Wadh							
Union	Baghbana,	Abad KarKh,	Durnaili, Goni	Arenji, Badari,	Khenwari,			
Councils	Balina Khattan,	Moola, Sun	Gresha, Hazar	Loop, Pesi	Wayara, Lakhra,			
councils	Faizabad,	Chakoo,	Ganji, Killi Alam	Kapper,	Sheh, Uthal,			
	Ferozabad,	Kharzan	Khan, Kocho,	Saroona, Shah	Liari			
	Gazgi, Khand,		Nal, Ornach, Sar	Noorani, Wadh,				
	Parko, Sasol,		Raij	Waheer				
	Tootak , Zeedi,							
	Zerina Khattan							

#### LI OA THE CONSTRUCT

#### 3.1 **Population**

According to the 1998 census the total population of the district was 417 thousand which included 223 thousand Males (53%) and 194 thounsand Females (47%). With the annual growth rate of 2.45% the projected population of the district in 2015 is estimated around 629 thousands in which males would be around 379 thousands (53%) and females about 331 thousands (47%). The average household size was 5 persons per household according to the 1998 Censuses. Population density like other districts in Balochistan is one of the lowest in the region. In 1998, approximately 12 people resided per square kilometer area, whereas in 2010 only 16 persons lived per square kilometer. Although, like every other part of the country, urbanization is increasing in the district, nearly 3/4<sup>th</sup> of the population is still residing in the rural areas.

Table 2.2. District Demulation

Table 3.2: District Population									
Population									
1998         2005         2010         2014         2015         2020									
Total Population	417,000	493,922	557,545	614,225	629,273	710,230			
Male	222,699	263,816	297,756	328,026	336,063	379,298			
Female	194,301	230,176	259,788	286,199	293,210	330,932			
Source: PSDP 2011-12. P&D Department. Government of Balochistan (based on Provincial Census 1998).									

#### 3.2 Economic Endowments

Khuzdar falls in the temperate-ecological zone bearing a total potential agricultural area of 1,195,494 hectares (Agriculture Statistics, 2008-09), which is approximately 33.8% of the total geographical area of District Khuzdar. Under the area of major Rabi crops Wheat occupied the maximum area of 43,445 hectares, which is 81% of the total area (53,632 hectares) followed by Fodder having shared 9.29% of the irrigated area. Barley, Mutter Pulse, Vegetables, and Sunflower are the other crops which are being cultivated on a smaller scale. Among the

livestock sector the highest reported population among all ruminants was that of sheep and goats (Livestock Census, 2006). This shows small ruminants are the preferred farm animals that people like to keep and raise as compared to any other livestock species. Khuzdar has moderately dense forests and a negligible area has been conserved as State Forest i.e. Kera Dhori (8,094 Hectare) and 265,264 hectare as Wildlife Protected Area but overall natural vegetation, including shrubs, bushes and grasses can be aptly termed as rangelands. Khuzdar has deposits of dimentions stones. Lime stone and marbal are being mined at large scale. Dimension stones are being explored in different colors. From Wadh towards Bela, large area is covered with ultramafic rocks mainly composed of Dunite, Serpentinite and Chromite; these minerals are mined at different localities.

### 3.3 Poverty & Child Labor:

Recent Situation Analysis of Women and Children in Pakistan (Balochistan Province) has calculated child wellbeing index, which has been calculated taking into account 12 different indicators including child labor and underweight prevalence. Khuzdar is one of the 19 least developed districts of Balochistan when seen in context of child wellbeing index.

#### 3.4 State of Education

State of Education in district Awaran is not very different from education situation in other districts in Balochistan. Access and quality of education in the district are weak. The district suffer from multiple issues in the backdrop of poverty, cultural constraints and extremely low population density.

The education sector in the district comprises of public and private schools with varying quality. A total of 657 schools are operated by the public sector which comprise of primary, middle and high schools. Eighty-Eight percent of these schools are in rural areas and 12% in urban areas. Rural urban breakdown of the public sector schools on the basis of level of education and gender is shown in the table below.

Public Sector Schools									
Urban			Rural			Total			
	Boys	Girls	Total	Boys	Girls	Total	Boys	Girls	Total
Primary	43	9	52	380	139	519	423	148	571
Middle	1	10	11	22	23	45	23	33	56
High	12	4	16	11	3	14	23	7	30
Total	56	23	79	413	165	578	469	188	657

### Table 3.3: Public Sector Schools

Source: BEMIS

PSLM data shows that in terms of literacy rates, Khuzdar ranks 10<sup>th</sup> among 30 districts of the province. From the table below, it is evident that overall literacy rate is low. In addition, the gender gap is apparent as there is a huge gap between the male and female literacy rates among adult populations of 10+ and 15+.

	Table 3.4: Literacy Rates in the District											
Literacy Rates												
		10+		15+								
	Male	Female	Total	Male	Female	Total						
2005	43%	13%	29%	39%	7%	24%						
2007	45%	17%	33%	39%	9%	26%						
2009	66%	21%	46%	60%	17%	40%						
2011	69%	31%	50%	62%	21%	42%						
2013	66%	22%	46%	61%	17%	39%						
					-							

Source: Various PSLMs

Access and quality of education in the district is not very promising. Low population density leaves a lot of settlements without school and within the existing schools there are enrolment gaps. Missing facilities like water and toilets adversely affects the enrolment and retention. School availability bottleneck that appears at the primary to middle and secondary to higher secondary level further hampers the access situation. Teaching learning quality is a key concern in Khuzdar district. Annual Status of Education Report 2015 shows poor learning outcomes of the students which leads to the low survival and transition rates. Access and quality of education are discussed in detail in the sections 4 and 6 of the sector plan.

### 4 Access & Equity

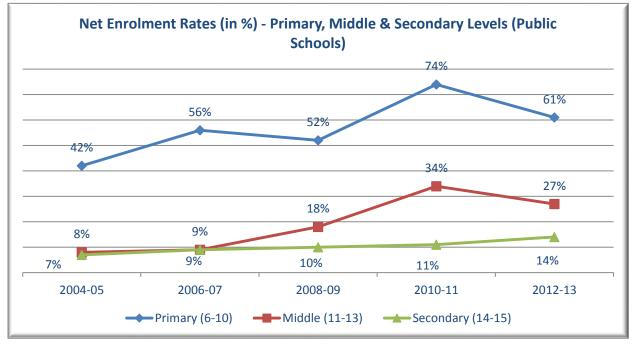
#### Enrolment

In 2013, NER at primary level was recorded at 61% but it gradually decreased with the increase in the education level as at middle and secondary level, it was 27% and 14% respectively (Table 4.1). Based on the data tabulated (Table 4.1) and presented (Fig. 4.1) the net primary enrolment rate at primary level has gain 19 percentage points since 2004-05. This improvement trend in NER has also been reflected at middle and secondary levels when it gains 21 and 7 percentage points respectively. The indicator of NER of all the education levels have, though, increased but it is still far behind the target of 100%. The government will need to make drastic changes to improve the rate of increase of NER.

Table 4.1: NER Public Schools											
NER of Primary, Middle and Secondary Education (Public Schools)											
	Primary (6-10) Middle (11-13) Secondary (14-15)										
2004-05	42%	8%	7%								
2006-07	56%	9%	9%								
2008-09	52%	18%	10%								
2010-11	74%	34%	11%								
2012-13	61%	27%	14%								

Source: Various PSLMs





Source: Various PSLMs

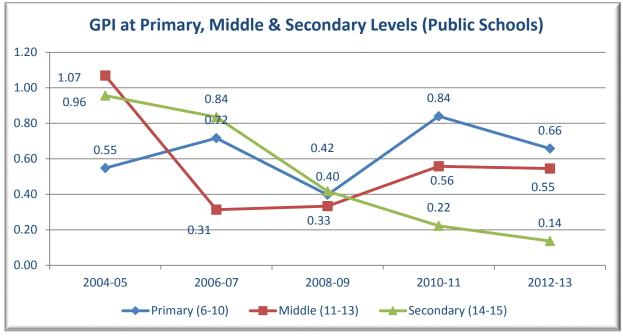
However the NER increase cannot be ensured through access based interventions only. Qualitative improvements, as seen in the following chapter, will also need to be introduced.

#### Gender Gap in NERs

The gender gaps in NER are assessed through calculating Gender Parity Index (GPI). At primary and secondary levels, since 2005, GPI is in favor of males while at the middle level, it is in favor of females during 2012-13, whereas in previous years from 2007-11 it was in favor of males.

Table 4.2: GPI	Table 4.2: GPI (NER) at Primary, Middle and Secondary Levels (Public Schools)										
GPI (NER) at Pi	rimary, Middle and Sec	ondary Education Levels	; (Public Schools)								
	Primary (6-10) Middle (11-13) Secondary (14-15)										
2004-05	0.55	1.07	0.96								
2006-07	0.72	0.31	0.84								
2008-09	0.40	0.33	0.42								
2010-11	0.84	0.56	0.22								
2012-13	<b>2012-13</b> 0.66 0.55 0.14										
			Sources Various DSIM								

Source: Various PSLM



#### Figure 4.2: GPI at Primary, Middle & Secondary Levels (Public Schools)

This may reveal a slightly improving situation for females at middle level but large gaps still remain. Overall the data reveals serious concerns for both male and female education.

Source: Various PSLM

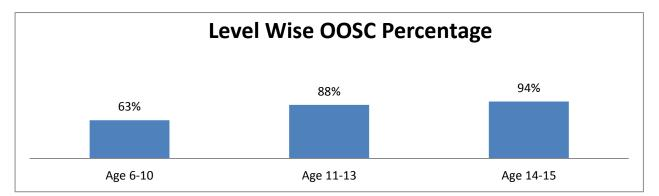
#### Out of School Children

The absence of population census since 1998, non-availability of data on age cohorts and growth trends and the inability to factor in the private sector adequately makes it difficult to determine the number of out of school children. For the sector plan the number of out of school children has been calculated on the basis of NER with a 10 percent error margin introduced.

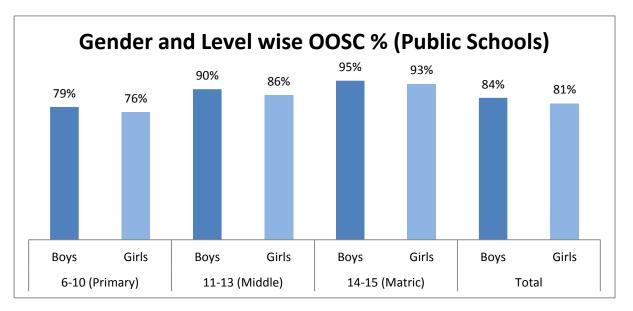
According to the estimates there are approximately 133,482 number of out of school children of age 6 to 15 in the district. This constitutes 74% of the total 179,721 children of school going age (6-15).

Table 4.3: Out of School Children Estimates Out of School Children Estimates											
	Age 6-10	Age 11-13	Age 14-15	Total							
Total Pop	106,790	39,374	33,558	179,721							
Enrollment	39586	4633	2020	46239							
In Public School	23,720	4,633	2,020	30,373							
In private School	3558	0	0	3558							
In Madrasas	12308	0	0	12308							
Out of School	67,204	34,741	31,538	133,482							

#### Figure 4.3: Level Wise OOSC Percentage



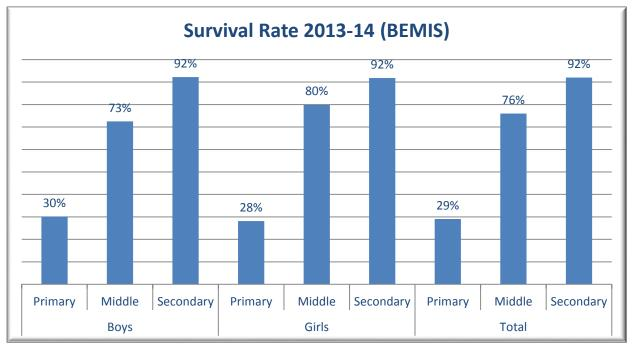
Level wise 63% of the primary school going age children are out of school. The percentage of out of school children increases at the middle and secondary school level where 88% and 94% are out of school respectively.



#### Figure 4.4: Level & Gender Wise Out of School Percentage

Gender wise 84% boys and 81% girls of 6-15 age group are out of school. The figure above shows the out of school children level and gender wise. Around 79% boys and 76% girls of age 6 to 10 are out of school. The percentages increase beyond primary where 86% girls, 90% boys of age 11-13 and 93% girls and 95% boys of age 14-15 are out of school. The data reveals that more boys complete primary than girls but by middle and secondary classes the percentages begin to converge. It, again, shows an overall failure.

The out of school children not only include children who never enrolled but also those who drop out of school. Khuzdar also faces the issue of dropouts at primary and middle level. The survival rate over the last two years has been around 30% at primary level and 81% at middle level. In 2013 survival rate of girls is 28% at primary level where as it is 30% for boys at primary level.



#### Figure 4.5: Survival Rate 2013-14

#### Table 4.4: Survival Rate 2013-14

	Survival Rates											
	Boys			Girls			Total					
	Primary	Middle	Secondary	Primary Middle Secondary F		Primary	Middle	Secondary				
2009-10			141%			101%			124%			
2010-11		84%	96%		84%	109%		84%	100%			
2011-12		83%	88%		99%	123%		90%	100%			
2012-13	29%	79%	92%	33%	94%	100%	31%	86%	96%			
2013-14	30%	73%	92%	28%	80%	92%	29%	76%	92%			

Source: BEMIS

The figure 4.6 and table 4.5 below provides transition rates from Kachi to Primary, Primary to Middle and Middle to Secondary. The transition rate of Kachi to Primary over the past five years has been around 55%. Transition rate of primary to middle, with slight fluctuation, has remained almost same in past five years. Transition rate of middle to secondary is showing a declining trend for the past five years.

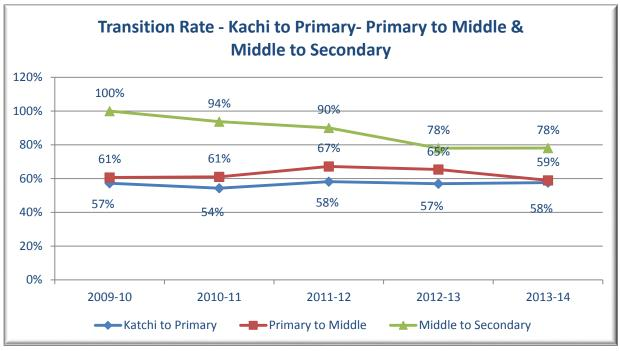


Figure 4.6: Transition Rates

Sources: BEMIS

#### Table 4.5: Transition Rates

		Boys			Girls		Total		
	Katchi to Primary	Primary to Middle	Middle to Secondary	Katchi to Primary	Primary to Middle	Middle to Secondary	Katchi to Primary	Primary to Middle	Middle to Secondary
2009-10	51%	63%	121%	64%	58%	74%	57%	61%	100%
2010-11	53%	73%	93%	55%	51%	94%	54%	61%	94%
2011-12	57%	72%	96%	60%	62%	83%	58%	67%	90%
2012-13	59%	72%	83%	55%	59%	74%	57%	65%	78%
2013-14	57%	62%	79%	58%	56%	77%	58%	59%	78%
								Sour	ce: BEMIS

#### 4.1 Equity and Inclusiveness

The Glossary of Education Reform lists out several perspectives of equity and inclusiveness; societal, socioeconomic, cultural, familial, staffing, and instructional. The sector plan use these perspectives to analyze equity and inclusiveness in the district. Societal and cultural equity and inclusiveness is linked to the existence of bias and prejudice free society that does not generate any discrimination on the basis of race, ethnicity, language, religion, gender and disabilities. Like other districts in Balochistan marginalization of certain groups exists in district Khuzdar. In most of the rural areas the common marginalization is of women, which result in the wider

gender gaps. There are ethno linguistic differences which impact social cohesion. The likelihood of familial inequity must be high in the district because of poverty. Students belonging to unprivileged families having no literate/educated elders in the households or belonging to family units where incidence of violence is high, often remain unable to excel in studies. The district does not seem to suffer from staffing inequity as the schools are having less than 1:25 teacher student ratios however the poor quality of teaching learning process creates instructional and programmatic inequity and affects the student's performance. Instructional and programmatic equity is discussed in detail in the quality section of this plan.

There appears to be limited recognition of the need for the education managers to respond to these needs with reference to schools.

Inclusive education concepts remain imperative to improved educational outcomes but the need has so far not been fully recognized. However, the concepts which have only recently been recognized at the provincial level have not permeated the district education systems and cannot be seen in schools.

### 4.2 Important Factors

Apart from the existing quality of education and teaching learning process with in class room there are some critical contributing factors to high number of out of school children and unsatisfactory transition rates. These factors are discussed below.

#### 4.2.1 School Availability and Utilization

As true for other parts of Balochistan, Khuzdar has low population density. As described earlier population density in district Khuzdar is as low as 16 persons per square kilometer. This situation leaves a lot of settlements without schools as many of these settlements do not qualify to have schools due to their size.

Table 4.6 below shows the number of schools in the district according to BEMIS data. As opposed to 571 primary schools there are 56 middle and 30 secondary schools while there are no higher secondary schools in the district. Overall the ratio of primary to middle is 10:1, for boys it is 18:1 and for girls it is 4:1. This becomes another factor for dropout beyond primary level.

	Table 4.6: School Availability										
School Availability <sup>1</sup>											
	Primary Middle Secondary Higher Secondary Total										
Boys	423	0	469								
Girls	148	33	7	0	188						
Total	571	56	30	0	657						
					Source: BEMIS						

#### Table 1 6: School Availability

Low utilization of existing teacher strength and schools is another factor. The enrolment gaps continue to exist even in populations and settlements with accessible primary schools. The teacher student ratio vaies across schools but overall average at middle and high schools is low in the district as depicted in the table below.

	Appointed	d Teacher - Stud	dent Ratio	Sanctioned Teacher - Student Ratio								
	Boys	Girls	Total	Boys	Girls	Total						
Primary	25	46	31	20	34	25						
Middle	14	28	18	9	14	11						
High	11	23	14	5	9	6						
					-	D 51 4/6						

#### Table 1 7: Teacher Student Patio

Source: BEMIS

With schools, on average, is having around to 1:20 ratio, there is a potential to enroll more children in the existing infrastructure. The district authorities will need to launch enrolment drives and awareness campaign in areas where there are underutilized schools.

At primary level the teacher room ratio may be another dimension to analyze the gap in the district. At primary level there are 1448 rooms whereas the sanctioned posts are 1536 that means still rooms are required to provide classroom to all the teachers.

<sup>&</sup>lt;sup>1</sup> The number of schools does not include primary and middle sections of secondary schools and primary sections of middle schools.

#### 4.2.2 Missing Facilities and School Environment

Missing and bad conditions of essentially required facilities like water and toilets adversely affect the enrolment and retention. Table below shows the situation of facilities available in schools in the district.

	Table 4.8: Availability of Facilities in Schools												
	Availability of Facilities in Schools												
	Boundary Wall Water		Toilets			Electricity							
	Male	Fema le	Total	Male	Fem ale	Tota I	Mal e	Femal e	Total	Male	Fema le	Tota I	
Primary	24%	59%	33%	28%	1%	21%	17%	31%	21%	9%	16%	11%	
Middle	70%	88%	80%	43%	52%	48%	65%	64%	64%	22%	45%	36%	
High	96%	100%	97%	65%	71%	67%	74%	57%	70%	65%	71%	67%	
											Source:	BEMIS	

Forty-one percent of the Girls primary schools are without boundary wall, 99% are without water, 69% are without toilets and 84% are without electricity. The situation is not good in boy's schools and even in schools beyond primary level. The non-availability of these basic amenities will need urgent attention from district authorities to generate demand and coordinate with the province for provision of missing facilities in all schools.

#### 4.2.3 Poverty

Despite provision of free textbooks and abolition of school fee by Government of Balochistan, poverty continues to hamper the efforts of providing education to all children. The district has its share of poverty and often parents have to pull children out of school due to the increased opportunity costs and issues of low expectations. Moreover it appears that other expenses like transportation costs, uniform and stationary also creates hindrance for parents to send their children to school. The district authorities, within their limitations, will need to reduce these economic barriers to school entry and continuation.

#### 4.2.4 Parent's Illiteracy

Societal attitude towards education is the most crucial factor and parent involvement and their perception of educational outcomes is a key for enhancing access to education. Parents' involvement is also a pathway through which schools enhance the achievement of underperforming students. Their illiteracy also impacts attitudes towards education of both boys and girls. Being the key stakeholders it is imperative to keep them involved in the process.

#### 4.2.5 Alternate Learning Path

The district does not have any direct role in targeting out of school children through non-formal education or alternate learning path to prepare out of school children for return to regular institutions on a fast track basis. The main interventions in the area are carried out by the provincial Balochistan Education Foundation (BEF) and the federal National Education Foundation (NEF). The BEF supports community and private schools through a 'public private partnership' process.

At present BEF operates 48 number of schools in the district with the assistance of the private sector.

Article 25-A and subsequently the Balochistan Compulsory Education Act 2014 reveals provision of education to all children of age group 5-16. The objective is only possible to be achieved by initiating meaningful alternate learning pathways in the district but unfortunately the mandate of ALP presently lies with social welfare department. The district, therefore has no direct role in this area but the identification of out of school children in the district and a roadmap for targeting these children through alternate learning path or non-formal education will be helpful in streamlining the provincial and federal ALP programmes.

#### 4.3 Objectives and Strategies

Following are the key objectives set out for district Khuzdar to improve the education access and equity. Within the limitations of the district, strategies have been identified for each objectives.

4.3.1 Objective: Provision of education opportunities to every settlement of the district

#### Target:

Establishment of 254 new primary schools as per government policy

#### Strategies:

- i. Develop a criterion for selection of site for opening of primary schools
- ii. Identify locations without primary schools through EFOs.
- iii. Prepare phase wise implementation plan in collaboration with education department
- iv. Recruit local teachers as per government policy by December every year starting from 2017.

**4.3.2** Objective: Remove school availability gaps at primary to middle, middle to secondary and secondary to higher secondary level

#### Target:

Up-gradation of 96 primary schools to middle level

#### Strategies:

- i. Develop a criterion and prioritize selection of primary school for up-gradation
- ii. Prepare an up-gradation plan in consultation with DOS.
- iii. Implement the plan in phases by December every year starting from 2016.
- iv. Preparation of SNE and submit to DOS.
- v. Recruitment of Teachers by December every year starting from 2017.

#### Target:

Up-gradation of 12 middle schools to secondary level

#### Strategies:

- i. Develop a criterion and prioritize selection of middle school for up-gradation
- ii. Preparation an up-gradation plan in consultation with DOS.
- iii. Preparation of SNE and submit to DOS.
- iv. Recruitment of Teachers by December every year starting from 2017.

#### Target:

Up-gradation of 2 high schools to higher secondary level

#### Strategies:

- i. Develop a criterion and prioritize selection of middle school for up-gradation.
- ii. Preparation an up-gradation plan in consultation with DOS.
- iii. Preparation of SNE and submit to DOS.
- iv. Deployment of Teachers by December every year starting from 2017.
- v. Provision of books and learning material consumable to existing libraries.

#### **4.3.3 Objective: Optimum utilization/ Rationalization** of existing schools

#### Target:

Rationalize teacher's deployment in schools to ensure optimum utilization.

#### **Strategies:**

- i. Conduct survey of teacher deployed in schools.
- ii. Develop a strategy for rationalization.

#### Target:

Launch awareness campaign in the district with underutilized institutions.

#### Strategies:

- i. Prepare plan for awareness campaign in consultation with local PTSMCs.
- ii. Implement plan of awareness campaign with assistance of PTSMCs.

**4.3.4** Objective: Increase number of classrooms up to 5 rooms in primary schools (where required)

#### Target:

Up-gradation of 15% of 2 room (51 primary schools) and 10% of one room (15 primary schools) to 5 rooms schools (where required)

#### Strategies:

- i. Prepare plan for construction of additional rooms in 51 primary schools having 2 rooms and 15 schools having 1 room, as government policy (phase wise).
- ii. Submit the Plan to DOS for approval.
- iii. Implement plan as per approval.

#### 4.3.5 Objective: Reduce economic and social barriers to school entry and continuation

#### Target

Provision of one school meal to the students in all schools (phase wise)

#### **Strategies:**

- i. Prepare school meal plan and submit to education department
- ii. Implement the plan as approved

#### Target

Provision of stationery to the students in all schools

#### Strategies:

- i. Prepare plan and submit to education department
- ii. Implement the plan as approved

#### Target

Provision of transport facility to the students

#### **Strategies:**

- i. Identify schools for the Provision of transport
- ii. Prepare plan for provision transport to the students and submit to DOS
- iii. Implement the plan as approved by the government
- iv. Conduct monitoring and evaluation of the plan

#### Target

Awareness campaign on enhancement of girls' education

#### Strategies:

- i. Prepare plan to launch awareness campaign in the district
- ii. Implement the awareness campaign
- iii. Develop a feedback mechanism

4.3.6 Objective: Provision of ALP opportunities to out of school children

#### Target

Obtain data on out of school children of school going age.

#### **Strategies:**

i. Obtain data of out of school children from available sources

#### Target

Establishment of 544 ALP centres (phase wise).

#### **Strategies:**

- i. Prepare a plan to establish ALP centers (phase wise).
- ii. Conduct awareness sessions with communities/PTSMCs.
- iii. Establish 449 NFE centers to provide access to 20% out of school adolescents

#### 4.3.7 Objective: Create capacity to comprehend and implement inclusive education in schools

#### Target

Promote ownership of inclusive education among community, Education Field Officers (EFOs) teachers and head teachers.

#### Strategies:

- i. Prepare plan for awareness.
- ii. Conduct seminars and workshops.
- iii. Conduct Monitoring and obtain Feedback from attendees of the awareness process.

#### Target

Develop Continuous Professional Development Programme for teachers on Inclusive Education

#### Strategies:

- i. Develop curriculum for training of teachers on inclusive education
- ii. Ensure inclusion of curriculum on inclusive education in CPD

#### Target

Ensure community and parental participation in inclusive education

#### Strategies:

- i. Revisit ToRs of PTSMCs and suggest the education dept. to cover inclusive education in the ToRs.
- ii. Conduct Training for capacity building of PTSMCs in context of inclusive education.
- iii. Conduct monitoring and reporting.

#### 4.3.8 Objective: Implementation inclusive education concepts in schools

#### Target

Carry out baseline study on Participation of excluded population in schools.

#### Strategies:

i. Terms of reference to provide facilities in schools.

#### Target

Training of EFOs in monitoring and mentoring of inclusive education adoption in schools

#### Strategies:

- i. Conduct training on inclusive education for the teachers and field staff.
- ii. Conduct monitoring and feedback.

### 5 Disaster Risk Reduction

District Khuzdar is vulnerable to many manmade and natural disasters. Disasters like drought, floods, and earthquake are identified as key hazards for Khuzdar by Provincial Disaster Management Agency. Risk of drought and flood is identified at medium level whereas earthquake poses a high risk to the district. Following table provides the risk levels of disasters as identified by the provincial disaster management agency.

Table 5.1: Disaster Hazards										
Scoring Keys										
5=Very High         4=High         3=Medium         2=Low         1=Very Low         None										
		Vulnerability L	evel of Hazards							
Drou	ights	Flo	ods	Earthquake						
3 3 4										

Source: PDMA 2013

The district is highly prone to the sabotage incidents and violence resulting into casualties. During 2002-07, the district faced 33 bomb blasts, 4 hand grenades and 33 rocket fire incidents in which 13 persons were killed and 26 were injured.

Despite existing in a danger zone of floods and earthquakes and being a victim of sabotage activities, the district management has a very low number of contingency equipment, to respond to crisis situation (Table 5.2). There are only twelve ambulances and two fire brigades, thirty dozers and three damper loaders. The highest number of emergency response equipment is that of the dozers.

Table 5.2: Emergency Response Machinery and Equipment										
Contingency Detail of Emergency Response Machinery and Equipment for Disaster Management										
Ambulances	Fire BrigadeDozersGradersVehiclesTractorDamper LoaderTrucksWater Tanker									
12	2	30	3	-	-	3	-	-		

Source: PMDA 2013

Apart from the above issues most of the school buildings in district do not comply with the hazard resistance designs, constructions and have no response plan for natural disasters. Against the manmade disasters and sabotage activities there is lack of preparedness in schools in terms of evacuation plans, designated evacuation areas, and safety awareness.

#### 5.1 Objectives and Strategies

At present the district education authorities do not have a policy on mitigation of any of the above situations. While some of the issues may be difficult for district managers to handle on their own there is a need for a policy and a plan.

#### **5.1.1 Objective: Institutionalize a DRR plan for the institutions**

#### Target

Prepare Plan for risk prevention, reduction, preparedness and school safety based on PDMA guidelines.

#### Strategies:

- i. Prepare a DRR plan in consultation with DEA, EFOs and head teachers.
- ii. Organize awareness sessions with students, head teachers, community and teachers.
- iii. Organize training for the teachers, head teachers and EFOs on DRR.
- iv. Provide necessary equipment to schools.
- v. Implement DRR Plan.

### 6 Quality and Relevance of Education

Quality of teaching learning process remains a key concern in Khuzdar district. Data from ASER 2015 reveals poor learning achievements at primary level. The low survival and transition rates further underline the poor quality. The latter owes to a number of factors. Some of these are in control of the district government while responsibility for others like curriculum, textbooks and even pre-service teacher education lies with the provincial government. This limits the capacity of the district to control the quality of education but this cannot be accepted as an excuse as much still remains in the hands of the district authorities. This chapter explains the context in which district government operates, its own limitations and gaps and strategies that can be employed by it to improve quality.

#### 6.1 Situation

Quality education does not have a standard definition but cognitive development is central to all formulations that describe quality in education. Cognitive development is seen as the critical-analytical ability of the child. Balochistan Education Sector Plan (BESP) explains quality along the 'Bloom's Taxonomy' pyramid. This has been reproduced below.

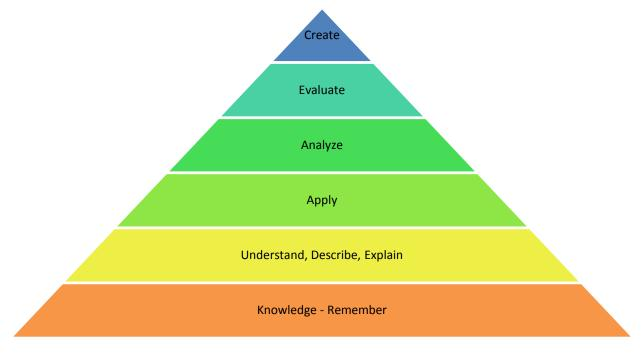


Figure 6.1: Bloom's Taxonomy (Revised – 1990)

BESP asserts that children, in the given teaching learning process, do not move beyond the lowest tier of knowledge. This means higher order thinking does not develop. Recently

published data of the 'Annual Status of Education Report' (ASER), reveals very poor reading and numeracy skills in children. This shows a major teaching failure and an obvious consequence of rote learning.

Table 6.1: Learning Outcomes - ASER 2014 Findings											
		Le	arning le	vels (Urdu)							
% children of Class 3&5 who can read											
Class	Nothing	Lett	ers	Words	Sente	nces	Story				
3	0	3.	9	58.8	33.	.3	3.9				
5	0	0.	7	7.3	56	.9	35				
	Learning levels (English)										
% children of Class 3&5 who can read											
Class	Nothing	Let	ters	Words		Sentences					
		Capital	Small								
3	2	3.9	31.4	62.7		0					
5	0	0	2.2	71.5			26.3				
		Learn	ning leve	ls (Arithmetic	:)						
	%	childre	n of Clas	s 3&5 who o	can do						
Class	Nothing		nber Inition	Subtraction (2	Digits)	Divi	sion (2 digits)				
		0 - 9	10-99								
		0-9	10-99								
3	3.9	5.9	82.4	7.8			0				
5	0	0	64	33.1			2.9				

#### Source: ASER 2014

As can be seen in table 6.1 above, 35 percent children of grade 5 can read a story in Urdu and 26.3 percent children can read sentence in English. In Arithmetic only 2.9 percent children can do 2 digit divisions. These results are extremely poor in comparison with districts of other provinces but even with other districts of the province. Factors like the general policy on quality, choice of language of instruction, textbooks and examinations are all factors that lead to poor learning outcomes seen above.

# 6.2 District Limitations and Strengths

District officials have a number of limitations as per the structure of education, in ensuring quality of education. Among others, they do not control the quality of curriculum, textbooks and teacher training. The curriculum responsibility has shifted to the provincial government, from the Federal, after the 18<sup>th</sup> amendment. At present it lies with Bureau of Curriculum and Extension Services (BOC &ES). The Balochistan Textbook Board prepares textbooks. Pre-service teacher education is the responsibility of Government Colleges of Elementary Education (GCEs) and the private sector universities. In service teacher training is the responsibility of the Provincial Institute of Teacher Education (PITE).

Classroom teaching and learning remains the direct responsibility of the district tier as an extension of the Directorate of Schools (DOS). To undertake the task the district authorities have enough in the mandate and resources to make an impact. However, district authorities, in line with the general approach of the DOS, do not place quality on a priority. This needs to be changed. The following table shows the mandates of Federal, Provincial and District authorities in different areas of quality education:

Areas	Federal	Province	Districts
Curriculum	• No role after 18 <sup>th</sup> amendment but the extant curriculum was developed at federal level in 2006	<ul> <li>Has the mandate for development but has yet to acquire the capacity.</li> <li>Preparation and monitoring of curriculum implementation framework that includes dissemination through district support</li> </ul>	<ul> <li>Dissemination, Implementation</li> <li>Feedback?</li> </ul>
Teachers	• Higher Education Commission is responsible for standards of ADE and B.Ed. programmes in pre-service teacher education	<ul> <li>Pre-Service Training: Province can develop its own standards as long as they exceed minimum standards prescribed by HEC</li> <li>Recruitment</li> <li>In-Service Training: Standards and implementation.</li> </ul>	<ul> <li>In-service Training: Assist PITE and BOC in implementation</li> <li>Recruitment</li> <li>Deployment</li> <li>Management</li> </ul>
Textbooks	<ul> <li>Federal Govt. has no formal role but National Textbooks Policy developed in 2007 provides the framework</li> </ul>	<ul> <li>Standards of Textbooks</li> <li>Development of Textbooks</li> <li>Distribution</li> </ul>	<ul><li>Implementation</li><li>Distribution</li><li>Feedback?</li></ul>

#### Table 6.2: District, Provincial & Federal Mandates in Education Quality

	for textbook preparation.		
Summative Assessments	<ul> <li>National Testing Service (NTS) assesses students who complete higher secondary for admissions to professional colleges.</li> </ul>	<ul> <li>Balochistan Board of Intermediate &amp; Secondary Education conducts summative assessments at secondary &amp; higher secondary levels</li> <li>Standards of examinations conducted by BISE</li> </ul>	<ul> <li>Provide invigilators for supervision of exams conducted by BBISE</li> <li>Conducts scholarship tests for grade 5 &amp; 8</li> <li>Feedback?</li> </ul>
Formative Assessments	• No role	<ul> <li>Standards of assessments?</li> </ul>	<ul> <li>Schools conduct formative assessments monthly and six monthly stages</li> </ul>
Physical Infrastructure	• No role	<ul><li>Standards</li><li>Provision for Budget</li><li>Implementation</li></ul>	<ul> <li>Sends missing facilities situation to the province.</li> </ul>
Standards	<ul> <li>No role</li> <li>Inter provincial education ministers forum is trying to get agreements from provinces on national standards.</li> </ul>	<ul> <li>Development of standards</li> <li>Monitoring of standards implementation</li> </ul>	<ul> <li>Implementation of standards</li> <li>Feedback</li> </ul>
ECE	• No role	Policy	<ul><li>Implementation</li><li>Feedback</li></ul>
Language(s)	• No role	• Policy	<ul><li>Implementation</li><li>Feedback</li></ul>

Table 6.2 above shows that district levels can influence quality in a number of areas. In some of the rows the word 'feedback' has been added with a question mark. This marks a gap which needs to be filled in. The space available to districts to improve quality is not constrained by the entry in the tables. There are many actions which they can initiate without impinging provincial, or federal mandate.

# 6.3 Overarching Factors for Poor Education

Poor quality of the teaching learning process demonstrated in the results above owes to a number of factors that are cross cutting across all districts. Poor quality of teaching remains at the center. Non-standardized teacher education is at the root of the poor learning processes in the classroom. The situation gets compounded by an unrealistic language policy, poor quality of textbooks and an examination system that tests memory and not analytical-critical ability. Some of the key problems that lie beyond district control are:

- 1. Poor Quality of Pre-Service Teacher Education
- 2. Textbooks Quality
- 3. In-Service Teacher Education
- 4. BISE's Summative Assessment
- 5. Accountability Model (Excludes Quality)

# 6.4 District Related Factors of Poor Quality

There are a number of gaps at the district level which, if addressed, can help reduce the quality deficit even as implications of centralized policies continue to impact the situation.

# 6.4.1 Ownership of Quality in Education

As mentioned the education field officers at the district level are more concerned with issues of access, buildings and administrative matters like transfers and postings. Quality of teaching and learning is considered a low priority- if at all. Generally textbook board, PITE and BOC are seen as responsible for quality. Products of these organizations are accepted passively by the district.

# 6.4.2 Capacity of Field Teams

The Learning Coordinators assigned the task of monitoring quality of education in the field have little or no capacity to undertake the task. These are normally selected from senior teachers who are nearing retirement. They have normally used the rote memory approach themselves and receive no training in monitoring quality in schools. They are further handicapped by a lack of resources to visit schools.

# 6.4.3 Accountability Model of Head Teachers

Head teachers are normally held accountable for absenteeism of teachers and coverage of syllabi. Learning of children is not considered except at the secondary level where the examinations conducted by the Board of Intermediate and Secondary Education become a test of quality. However, it remains an imperfect benchmark as head teachers cannot be held accountable for the terminal examination at the end of ten years of education alone. Much else needs to be built into the accountability model.

# 6.4.4 No Data Compilation and Feedback

There is no culture of data based monitoring and feedback. The district level assists in collection of data for BEMIS but rarely, if ever, uses the information. There is no culture of data collection beyond BEMIS requirements and absolutely no usage. Monitoring continues to be seen as a function of ability to visit schools and not a systemic approach of collecting and analyzing data. While this is relevant to quality improvement it has a broader mandate and has therefore been discussed in greater detail in the next chapter on 'Governance and Management'.

# 6.4.5 Curriculum Implementation and Feedback

Field research in the district shows that neither the district authorities nor teachers and head teachers have any idea of curriculum and its structure. Moreover teachers, head teachers and district officials do not provide any structured feedback to the provincial government on curriculum. While curriculum review and development is the responsibility of province, the district authorities can disseminate the curriculum and ensure that teacher and head teachers are aware of its objectives and contents.

# 6.4.6 Textbooks Distribution and Feedback

As already stated above textbooks continue to have quality issues that reduce the effectiveness of the teaching learning process. Textbooks taught in classrooms often do not cater to the learning requirements of the district, other problems in textbooks include difficulty of language and poor explanation of concepts. Like curriculum, textbooks development is the responsibility of province, district level responsibility includes distribution of textbooks since the government decided to provide free textbooks to all children. Visit to the field in Khuzdar district showed that there are problems in timely distribution of textbooks and the feedback mechanism on textbooks to the province is missing. The district needs to come up with a plan to ensure timely distribution of textbooks to all schools and students in coordination with the province and to make arrangements like maintenance of book banks to cope with delays in distribution and shortages of textbooks. Apart from distribution mechanism, the district also needs to streamline demand for quality textbooks by instituting a feedback system from teachers, head teachers and students.

# 6.4.7 Professional Development

Enhancing the knowledge and skills of teachers and head teachers is an essential element in the efforts to improve quality of education. Teacher's professional development is directly linked to the educational outcomes and this should clearly be a demand from the district level. Conversely the teacher training is undertaken as supply side initiative wherein PITE and BOC develop training programmes based on donor funding. Lately the Government of Balochistan has started providing budgets for trainings but even these are being spent on programmes designed by the supply side organizations. District only select teachers for these trainings but even here teachers associations control the actual selection process. District also does not update PITE database which stalls any follow up monitoring of teachers.

# 6.4.8 Teachers Availability

Teachers' availability in the district needs attention as the shortages of teachers in particular subjects contributes to poor learning outcomes. The district needs to evaluate shortages according to the needs and develop demands projections. This will entail coordination with the province for increase in sanctioned posts and to fill the existing gaps in teacher availability. Partly, teachers' availability issue can also be resolved by redeploying the available teachers to schools where they are needed. This can be done by developing teachers' redeployment plan on the basis of evaluation of shortages and existing deployment of teachers. Absenteeism is another issue which needs the attention of district authorities. The current approach to inspection and monitoring requires review and should include ICT approaches to reduce absenteeism of teachers and also to ensure the quality of teaching which will entail development of quality focused inspection and monitoring tools.

## 6.4.9 Assessments

Traditionally schools would regularly conduct formative assessments in the form of monthly tests. The practice has been discontinued in most schools except where an effective head teacher enforces it. Additionally the formative assessments, where conducted, lack standards and induce rote learning in the classrooms. Exams are based solely on the textbooks as the teachers and head teachers are not trained in developing assessment tools and they lack knowledge about the curriculum. Cheating in public examinations has been identified as another issue during the field research in district which deprave the assessment system. Moreover there is no database of formative and summative assessments being conducted in schools which can used by district education authorities for analysis and providing feedback to schools for improvements.

# 6.4.10 Early Childhood Education (ECE)

Early Childhood Education (ECE) is considered essential to long-term cognitive development and it functions as the basis for a quality education. ECE requires awareness of parents, head teachers and teachers alike. Field visits to the district showed that it is a neglected area and concepts of ECE are not understood. Most education managers and decision makers are not aware of the importance of ECE and therefore it lacks focus. The district also lacks teaching and non-teaching staff for ECE.

# 6.4.11 Availability and Use of Libraries & Laboratories

There are only limited number of libraries in the district. Selection of books is also a problem as neither head teachers nor teachers have any interest and training in selection of books for

libraries. Availability of science and computer laboratories is also limited moreover district education managers do not take interest in the maintenance and operationability of libraries and laboratories which further hampers their usage as these limited facilities lack books and materials. The functionality of laboratories depend on replenishment of consumables, the district authorities needs to plan and ensure provision of a minimum budget for replenishment of laboratories and up gradation of libraries.

# 6.4.12 School Environment

Schools, as a learning institutions must have conducive environment for education. Most schools in the district do not provide the required environment. The most crucial factors which came up during the field research are coercion culture with corporal punishment, erosion of cocurricular activities from school programmes, unfriendly school construction and missing facilities. The coercion culture in the schools discourages questions and hamper the ability of child to learn in a friendly environment and also leads to dropouts. The co-curricular activities including sports, speech competitions, and skits are nonexistent in the schools. The district needs to ensure that head teachers plan co-curricular activities in all schools and education managers monitor these activities.

# 6.5 Objectives and Strategies

Following are the key objectives set out for district Panjgur to improve the quality of education in all schools. Within the limitations of the district strategies have been identified for each objectives.

## 6.5.1 Objective: Dissemination of Curriculum to all key stakeholders in the district

## Target

Development of dissemination plan in collaboration with BOC &S.

#### Strategies:

- i. Team set up for preparation of dissemination plan.
- ii. Approval of plan by the DEA.
- iii. Awareness workshops at clusters level for all educational levels and EFOs.
- iv. Follow up of curriculum dissemination.

## 6.5.2 Objective: Timely receipt of textbooks by students

#### Target

Development of textbooks distribution plan including costing of transportation.

#### **Strategies:**

i. Develop Textbook Distribution Calendar.

#### Target

Implementation of Textbooks distribution plan.

#### **Strategies:**

i. Distribution of textbooks as per calendar.

#### Target

Establishment of Book bank at school level.

- i. Provision of space/furniture (Almirah) by head teacher.
- ii. Awareness to teachers and students.
- iii. Formation of committee at school level for preparation of procedures.
- iv. Monitoring by Head teachers and EFOs

## Target:

Establishment of monitoring, complaint and redressing mechanism for timely supply of textbooks to the children.

## Strategies:

- i. Develop a monitoring mechanism involving EFOs and respective head teachers to ensure timely supply of textbook to the students.
- ii. Establish Complaint and redressing mechanism at school and, DEO level.

# **6.5.3 Objective: Contribute to improvement of quality of textbooks.**

## Target:

Development of mechanism for annual collection of feedback on textbooks.

#### Strategies:

i. Develop mechanism for annual feedback collection on textbooks

# 6.5.4 Objective: Continuous professional development of teachers and head teachers

#### Target:

Carry out a needs assessment for professional development of teachers and head teachers.

#### Strategies:

i. Need assessment of teachers and head teachers on sampling basis

#### Target:

Arrangement of District level trainings for teachers and head teachers in coordination with DOS and PITE.

- i. Training of master trainer through PITE
- ii. Training of teachers and head teachers by adopting cluster approach by December

#### Target:

Development of District data base of trainings to ensure monitoring and avoid reappearances of teachers in trainings.

#### Strategies:

i. Develop the Database of trained teachers at district level by DEMIS.

# 6.5.5 Objective: Ensure teacher availability in all Subjects for all schools

## Target:

Identification of Subject wise Shortage of teachers.

#### **Strategies:**

i. Identify subject wise shortage of teachers

#### Target:

Redeployment plan of teachers on the basis of rationalization.

#### **Strategies**

- i. Develop a Policy for rationalization of teachers redeployment
- ii. Approval by DEA
- iii. Prepare rationalization plan of teachers deployment
- iv. Approval by the DEA sought
- v. Implementation of plan

# 6.5.6 Objective: Elimination of Teacher absenteeism

#### Target:

Development of ICT approaches to reduce teachers' absenteeism.

i. Monitoring of ICT Implementation of inspection function as given in capacity

# Target:

Operationalize strong inspection function.

## **Strategies**

- i. Develop inspection plan
- ii. Implement the inspection plan

#### Target:

Recruitment of replacement teacher to fill in for teachers on official leave (as and when required).

#### Strategies

- i. Establish a pool of unemployed graduates at local level for hiring as replacement teacher
- ii. Develop a strategy for recruitment of replacement teachers

**6.5.7 Objective:** Ensure an effective and regular formative and summative assessment in all schools

# Target:

Training of all teachers and head teachers in formative and summative based assessment.

# Strategies

- i. Prepare a plan for teachers, head teachers, EFOs to participate in the training on assessment conducted by PITE
- ii. Implement the training plan
- iii. Follow up of the trainings
- iv. Review the inspection Performa to include assessment indicator

# Target:

Ensure all the schools conduct formative and summative assessments.

#### **Strategies**

i. Preparation of monitoring mechanism

#### Target:

Formative and summative assessments

## **Strategies**

i. Implementation of monitoring plan

#### Target:

Prepare database of formative and summative assessments in coordination with all schools.

## **Strategies**

i. Establish database of formative and summative assessments in coordination with DEMIS

## Target:

Analysis data of formative & summative assessments and provide feedback to schools.

#### **Strategies**

- i. Training of EFOs and head teachers in analysis of assessment data
- ii. Analysis of assessment result by DEO and head teachers
- iii. Submit the result to DOS

#### Target:

Ensure curriculum based summative assessment of class V and VIII.

#### **Strategies**

i. Training to all paper setters of class V and VIII in curriculum based summative assessments.

#### Target:

Develop and implement vigilance and monitoring system to control cheating in exams conducted by districts.

#### Strategies

- i. Develop Vigilance & monitoring system
- ii. Implement Vigilance & monitoring system in all district level exams

#### Target:

Create political and social support to control cheating.

## **Strategies**

- i. Prepare a plan to obtain political and social support for control of cheating
- ii. Launch advocacy and awareness campaign for control of cheating in the institutions.
- iii. Mobilize the community against cheating through electronic and print media

## 6.5.8 Objective: Ensuring conducive learning environment in all schools

#### Target:

Prepare School development plan for all schools.

#### **Strategies**

- i. Conduct training for DEO and head teachers for preparation of school development plan
- ii. Preparation of school development plan by head teacher as per standard format
- iii. Submit the plan to DEA

#### Target:

Provision of additional classrooms in overcrowded schools.

#### **Strategies**

- i. Mapping of school population and physical facilities through PTSMCs
- ii. Prepare PC-1 for additional classroom in overcrowded schools
- iii. Submit PC-1 for approval

#### Target:

Provision of non-salary needs for recurring budget.

## **Strategies**

- i. Prepare non-salary needs of the district on the demand of head teachers for allocation in recurring budget
- ii. Submit the recurring budget of the district for inclusion in the annual recurring budget

## Target:

Provision of all required physical facilities in the schools and replenishment of consumable facilities.

## Strategies

- i. Prepare list of physical facilities required in schools
- ii. Prepare a scheme along with estimated cost of the items included in the list
- iii. Submit the scheme along with the cost to the DOS

## Target:

Improve learning environment and mentoring practices/approaches in all schools.

#### **Strategies**

i. Provide Training in techniques of mentoring/peers approach to the teachers.

#### Target:

Introduce an effective and collaborative management practices among teachers and head teachers in all schools

#### **Strategies**

i. Conduct regular meetings of staff and head teachers in all schools.

#### Target:

Provision of budget for curricular and co-curricular activities to schools.

- i. Prepare budget for co-curricular activities
- ii. Submit the budget to DOS for inclusion in the SNE

## Target:

Conduct co-curricular activities in schools on regular basis.

## **Strategies**

- i. Conduct awareness sessions for the teachers and head teachers about the importance of co-curricular activities
- ii. Prepare calendar of co-curricular activities in the school and submit to the DEO
- iii. Establish school clubs to ensure co-curricular activities in the schools on perpetual basis
- iv. Conduct teachers training for counseling and guidance at cluster level
- v. Conduct follow up of the impact of training at school level

## Target:

Prepare and conduct awareness campaign against corporal punishment.

## **Strategies**

- i. Plan awareness against corporal punishment
- ii. Conduct awareness sessions with teachers, students, PTSMCs and parents for eradication of corporal punishment
- iii. Teacher training in alternate disciplinary measures

#### Target:

Ensure eradication of corporal punishment from schools.

#### **Strategies**

i. Monitoring to follow the instructions of the government for eradication of corporal punishment.

**6.5.9 Objective: Counseling for students of middle to higher secondary schools for better career choices** 

#### Target:

Develop counseling units at district level.

#### **Strategies**

i. Develop Counseling units at district level

## Target:

Training of head teachers in counseling.

## Strategies

i. Conduct training of head teachers

6.5.10 Objective Ensure availability of functional Libraries and Laboratories in all schools

#### Target:

Ensure existing school libraries are functional and establish new libraries in schools.

#### Strategies

- i. Establish new libraries in schools and improve functionality of existing libraries
- ii. Prepare a plan to establish new libraries in schools
- iii. Prepare PC1 to establish new libraries in the schools and submit to DOS
- iv. Prepare time table for the students and teachers to attend library on regular basis

#### Target:

Ensure that laboratories in existing schools are functional.

- i. Conduct survey to assess current functionality of laboratories in middle and high schools and prepare a list of equipment for underutilized laboratories
- ii. Develop a plan for enhanced functionality and usage
- iii. Prepare proposal for establishing and equipping laboratories in middle and high schools (where needed
- iv. Prepare SNE for creation of the post of laboratory assistants (where required) and recurring budget for maintenance
- v. Submit the proposal and SNE to the DOS

# 6.5.11 Objective: Introduce Early Childhood Education in the district

#### Target

Stakeholders aware of ECE Policy.

#### **Strategies**

- i. Develop a mechanism to monitor implementation of ECE in public and private schools
- ii. Develop awareness raising program of ECE
- iii. Organize awareness session on ECE with DEA, DEG, EFOs, teachers, head teachers and PTSMCs

#### Target

Introduce ECE in 30% (171) primary schools.

#### **Strategies**

- i. Finalize criteria for selection of schools including the schools with available classrooms and not available classrooms
- ii. Identify 50% (86) primary schools with existing/available classrooms and 50% (85) primary schools for construction of new classes (60% boys & 40% girls) for introduction of ECE.
- iii. Prepared and submitted PC-1 to DOS
- iv. Monitor the Construction of ECE classrooms

#### Target

All new schools to have ECE set ups.

#### **Strategies**

i. Preparation of policy in coordination with Province

#### Target

Recruitment of teachers and other staff.

- i. Prepare SNE for the creation of the posts of teachers and non-teaching staff and submit to DOS
- ii. Completing the Recruitment process of teachers phase wise
- iii. Required teachers deployed

# Target

Organize training of teachers on ECE concepts.

#### **Strategies**

- i. Finalization of ECE training program in coordination with PITE and DOS
- ii. Nomination of teachers for the ECE training
- iii. Organize cluster based ECE teacher training program in collaboration with PITE and DOS.
- iv. Training of LCs/ADEOs on ECE concepts

#### Target

Ensure community and parental participation in ECE.

#### **Strategies**

- i. Nomination of resource persons and submission of list to PITE
- ii. Preparation of Training plan
- iii. Impart training to PTSMCs

# 6.5.12 Objective: School health and nutrition services for ECE children

#### Target

Health awareness of parents, teachers and students.

#### **Strategies**

- i. Formulate committee including membership from Education, Health and social welfare department at district level.
- ii. Finalization of ToR of the committee

#### Target

Development of student health profile.

# **Strategies**

- i. Draft agreement for provision of basic health services to ECE children
- ii. Conduct immunization, polio, de-worming drives, hand washing and hygiene campaigns in ECE schools.

# 6.5.13 Objective: ECE support and monitoring

# Target

Training of EFOs in monitoring and mentoring of ECE teachers

## **Strategies**

i. Mentoring and monitoring plans initiated

# 7 Governance and Management

Khuzdar follows the standard model structure followed in all districts. Governance and management in the district also faces, mostly, typical challenges of teacher absenteeism, influence of teachers association, weak monitoring and others. This chapter discusses these administrative challenges which include financial resource availability and autonomy.

# 7.1 Situation

District education set ups have gone through a number of changes over the last 15 years. In 2002 education, as a subject, was devolved to the districts and then reverted in 2009 when the devolution law of 2002 was replaced with the new local government act of the government of Balochistan.

Provincial level control has in the past, often, led to centralization of routine operational decisions like transfers and postings and financial expenditure. Recently the provincial education secretariat has made some critical changes to delegate operations decisions to the district level and below.

Three bodies have emerged at the district level to help improve management:

- i. **District Education Group**
- ii. **District Education Authority**
- iii. School Clusters

District Education Group was notified in September 2013 as part of the implementation framework of the Balochistan Education Sector Plan (BESP). DEG is headed by the District Education Officer who acts as the chairman. The composition is as follows:

	Table 7.1: District Education Group Composition
Chairman	District Education Officer
Secretary	District Officer Education(Male)
Members	<ul> <li>District Officer Education (Female)</li> <li>Representative of Deputy Commissioner</li> <li>Principal Govt. Degree College (Boys)</li> <li>Principal Govt. Degree College (Girls)</li> <li>Principal Elementary College</li> <li>Representative from Local NGO</li> <li>Social Welfare Officer</li> <li>District Health Officer (Health Dept)</li> <li>District Account Officer/ Treasury</li> <li>Representative from Teacher's Union</li> </ul>

# Table 7.4. District Education C

#### • Representative from Civil Society (2)

DEG has the following responKhuzdarlities:

- 1. To promote educational awareness at district level.
- To plan, coordinate and support in increasing enrolment and relation at district level.
- 3. To monitor absenteeism of officers, officials and teachers.
- 4. To monitor and ensure proper functioning of educational institutions at district level.
- 5. To discuss and resolve grievances of teachers and employees at district level.
- 6. To discuss and resolve grievances of public regarding educational affairs.
- 7. To mobilize community and encourage their participation in educational matters.
- 8. To support and ensure proper implementation of Balochistan Education Sector Plan.

District Education Authority was notified in February 2014 with the objective of providing support to the District Education Officer in difficult decisions with potential political ramifications. Composition of DEA is as follows:

Table 7.2: District Education Authority Composition		
Chairman	District Education Officer	
Members	<ul> <li>The Deputy Commissioner or his Representative</li> <li>District Account Officer/ Treasury or his representative</li> <li>District Officer Education(Female)</li> <li>District Officer Education(Male)</li> <li>The deputy District Officers (Female and male) with regard to issues to their respective jurisdiction</li> <li>The Head Master Mistress with regard to issues related to the school teachers/staff of their respective schools</li> <li>Female/ Male Education Coordinators with respect to issues of teachers posted in their respective jurisdiction</li> </ul>	

# 

Terms of reference of DEA have not been notified officially. Practically DEA has been involved in decisions of long leave of teachers (e.g. study leave) or out of country leave. DEA has also been involved in decisions on transfers and postings.

School Based Clusters: as part of delegation of powers clusters have been formed at school level. A high school functions as the central point (or head) of the cluster which caters to all primary and middle schools in a nearby range. Head teacher of the High School functions as the head of the cluster. The cluster has a number of uses. Firstly a number of financial powers for procurement have been delegated to these clusters. Secondly these clusters are expected to be at the center of the continuous professional development programme developed by Department of Education and Provincial Institute of Teacher Education.

# 7.1.1 General Structure

The governance structure of education in the province is divided into the secretariat and the Directorate. The former, headed by a Secretary, has the role of overall supervision and policy making. The Directorate of Schools functions as the main technical unit responsible for education service delivery. The Directorate has three functional tiers: the provincial headquarters, Divisional Directorates and the district education offices, as shown in the diagram below:

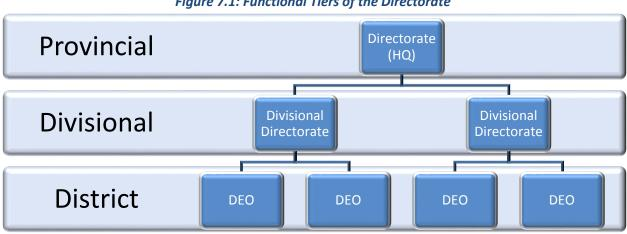


Figure 7.1: Functional Tiers of the Directorate

The traditional structure at the district level consists of a District Education Officer (DEO) who heads the district education system. The DEO is supported by a number of officers including separated officers for male and female schools management.

The DEO and his or her team has the task of management of schools in the district in an efficient and effective manner.

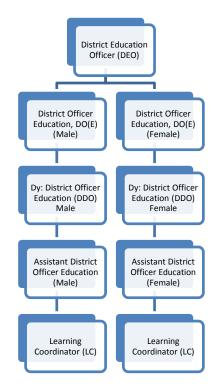


Figure 7.2: Functional Tiers of District Education Office

# 7.2 District Mandate

The district unit directly controls schools and teachers, and consequently, has the mandate of quality service delivery to students. Simply stated, it has the responsibility to ensure delivery of education on ground as per requirements of Article 25 A of the Constitution and the consequent legislation on compulsory education. This means the district unit has to provide free quality education for all children in the district. Under the Compulsory Education Act 2014 definition of free education includes meals, transportation and textbooks. In the current state the district offices do not have the capacity to deliver on all three. Additionally the units are not only require to manage government schools but also regulate the private ones.

# 7.2.1 Key Problems

The generally low performance of the education sector, as seen in the earlier chapter on access shows that problems exist in the governance structure. These are mostly typical issues, endemically found in most districts.

# 7.2.1.1 Capacity Gaps

District officials are selected from among the teachers and there is no established system to train DEO and his team. This limits the ability to effectively administer the authority. Like all districts DEOs are selected from amongst teachers which means that experience of management is lacking. No system of training at induction exists. Also there is no separate cadre for managers which makes DEOs 'vulnerable' to reversion to teaching. As DEO positions are seen as more prestigious, by many, this vulnerability reduces the confidence of the DEO. The better DEOs in the system have arrived by default and not any structured design.

# 7.2.1.2 Monitoring Model

A data, or information, based monitoring model does not exist in the district. Monitoring is seen as a function of visits to schools only. Systemic data collection and use does not exist. As already mentioned in the chapter on quality district units simply assist the provincial EMIS in provision of data they do not use the information themselves. A lot of information lying (or generated) at the district level remains unutilized in the absence of a systematic collection and placing into a data base. With reliance on school visits only the DEO and his staff complain of lack of resources. While the latter may be true to an extent the bigger problem lies in the model.

Even in case of visits to schools a structured proforma has not been developed to evaluate schools and also no system exists of collating school reports into a database. Resultantly, mostly, no follow up takes place. Only where individual DEO takes interest some follow up is undertaken. Resultantly school improvement does not take place. Learning coordinators assigned the task of school visits form the weakest link in the structure. They are normally teachers nearing retirement who have neither the training nor the will to undertake the task of school visits.

Similar problems exist with head teachers who are normally not trained in their job. Exceptional cases can be seen where they are able to get some improvements in motion. But in the absence of training the ability to improve schools remains limited. Politicization and role of teachers' associations also impacts the capacity.

# 7.2.1.3 Teachers Associations

Teachers associations have become very powerful over the years. These associations have the ability to influence decisions of the DEO and hence hamper effective management. Decisions on transfers and postings and disciplinary proceedings are resisted by the associations. This makes

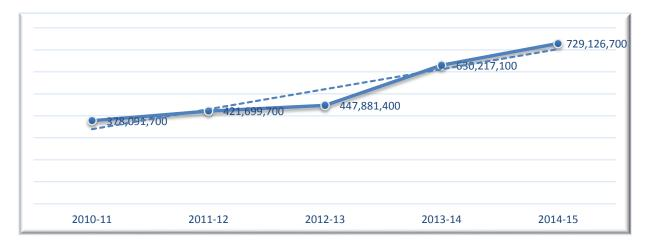
it difficult for the management to hold teachers accountable. The associations now also actively influence to decisions by the BISE to select invigilators and superintendents to conduct the examinations held by it. The motive to influence is driven, mostly, by the lucrative options available due to endemic cheating in examinations.

# 7.2.1.4 Teacher Absenteeism

One of the implications of the role of Teachers' associations role is continued absenteeism of a large number of teachers. These teachers avoid disciplinary action either through support of the associations or some extraneous political connection. Bribery also plays a role. The district authorities have so far unable to effectively check this absenteeism.

# 7.3 Financial Situation

Figure 7.2 below shows that there has been a general upward trend in the recurrent budget for Khuzdar. Figure 7.3 further below shows the increase in budget, as a percentage of the previous year.





The increase between 2010-11 and 2011-12 was 12%, which decreased to 6% for 2012 13 as percentage increase over previous year. In 2013-14 the budget actually increased 41% percentage points from the previous year's budget. The next year budget increased by 16% This shows massive jumps in the budget.

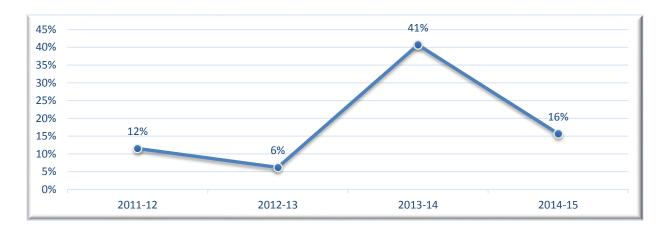
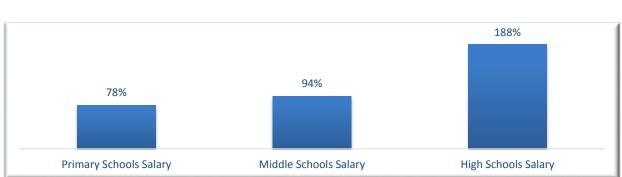


Figure 7.4: Increases in Budgets 2011-12 to 2014-15

Unfortunately, as seen in figure 7.4 below the major increase has not resulted from a deliberate attempt at improvement of school quality but salary increases. The figure 7.4 below shows that as compared to 2010-11 salaries of primary school teachers have increased by 78%, those of middle schools by 94% and the high school teachers have enjoyed a salary increase of 188% over the last 5 years.



#### Figure 7.5: Percentage Increase in Salaries

The trend for middle and high school teachers overtakes the inflationary impact over these years. This has resulted from the policy of automatic move over to the new salary scale on completion of minimum time period. This has not only made evaluation for promotions a meaningless exercise but also continues to place unsustainable pressure on the education budgets.

Figure 7.5 shows budget share for each level; Primary, middle and secondary. High schools absorb 39% of the budget, primary 42% and middle 19%.



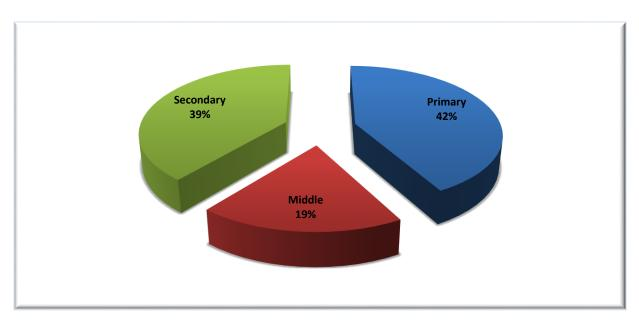
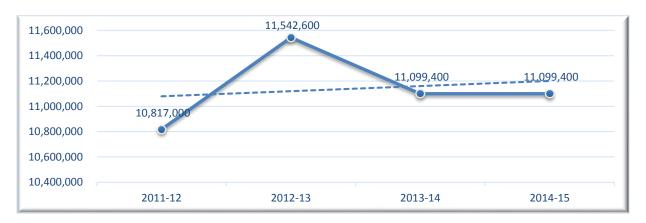


Figure 7.6 shows the trend for non-salary which is not inclining significantly. This again reveals the pressure placed by the 'time scale' approach on overall budgets. Low non salary budget reduces the ability of districts, head teachers and teachers to facilitate learning. In case of high schools where functional laboratories are a pre-requisite to learning of science this can completely derail the process.





Finally the per child expenditure for Khuzdar comes to Rs.17,370 is above the per child expenditure in Jafferabad, the lowest in Balochistan province.

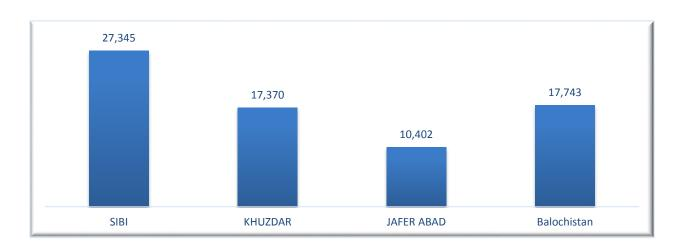


Figure 7.8: Total Per Child Cost 2014-15

Given the budgetary allocations and the fact that a number of high schools also have middle and primary sections it has not been possible to calculate per child expenditure at each level exactly. The graphs below show an approximate picture.

The per child expenditure increases to Rs. 26,227 for the secondary level. This indicates the increased inefficiency of the system as a whole as these expenses, even at primary level, exceed the fees of low cost private schools. At high school level these match elite private schools

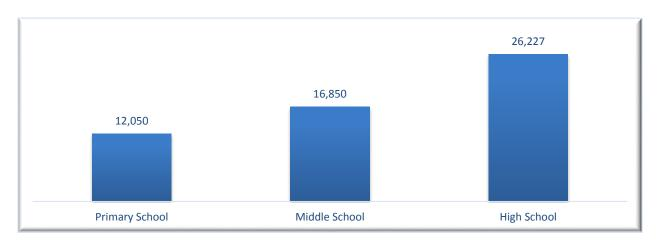


Figure 7.9: Level Wise Per Child Expenditure

The high per child cost reveals major inefficiencies at all levels. Combined with poor learning outcomes this becomes most serious situation.

# 7.3.1 Financial Management

In general most DEOs and head teachers never receive any formal training on financial management. This, often, leaves them hostage to the support staff who have more experience of accounting. Historically major procurements were centralized. With the recent delegation of powers, a number of procurements have been transferred to the cluster level. This should improve the pace of decision making but at the same time it will increase the risk of corruption and mismanagement. To counter the risk the Secretariat and, also district education officer, will have to develop strong internal controls. Without better internal audit mechanisms it will not be possible to have effective decentralization.

# 7.3.2 Private Sector Regulation

Khuzdar has a small private sector as, approximately, an enrolment of 10% of the total. However, the numbers are larger than the past and given the requirements of Article 25A the district units need to regulate quality of education in these schools. At present no regulation takes place on ground as it is a low priority for district authorities. Also they do not have the capacity to undertake the task. The statute governing private schools also needs to be revised as the sector has grown much beyond the time of current law passed in 1961. Also the needs have shifted due to the compulsory education act.

District Authorities have to ensure that no child has to deviate from the free education required by statute. Again no model for public private partnership exists in the district to use this resource for betterment of students.

# 7.3.3 Multiple Supervisory Bodies

As already seen above there is overlap in the mandates of the District Education Group and the District Education Authority. As at present rules or terms of reference have not been developed for the latter there is a possibility of reducing this confusion and assign different areas to the two groups.

# 7.4 School Management Issues

Schools as self-contained units of education delivery have a number of problems. Again similar to other matters, discussed in the chapter on quality, the division across district and provincial mandates makes it difficult to have clear responsibilities for the school. Many schools simply lack basic facilities and have limited, if any, powers to impact the situation. A number of primary schools have single or two teachers, with no head teacher. In other cases head teachers have little training and even where they want to be effective teachers, often, have

more powers through political connections and support of the associations. Despite these limitations, which are not universal, schools can be made better places of learning. The main hurdles to improvement are:

- i. Head teachers have no training for the job. Mostly senior most teachers fill these positions without any training. Recently though the provincial government has hired qualified young people for the job and has also trained them. Again the number of such head teachers is limited. In case of head teachers from high schools the responsibilities will increase as they will now also be heads of clusters. Their responsibilities will include financial management of the cluster schools and also facilitating the continuous professional development programme.
- ii. Secondly there is a massive planning deficit at the school level. The main target is completion of syllabi. There are no plans to improve the learning process and managing day to day affairs of the school.
- iii. Community, which can act as an important support to schools, remains weakly engaged. The Parent Teacher School Management Committees (PTSMCs) mostly remain inactive. There are a number of reasons for the lack of effectiveness of PTSMCs. An important reason being the inability of head teachers to mobilize community effectively.

# 7.5 Objectives and Strategies

The district government needs to take charge of education in a pro-active approach rather than function as passive recipient of initiatives taken at the central levels.

Some of the key strategies in this regard are:

**7.5.1 Objective: Capacitate the district to function effectively in the newly decentralized** framework

#### Target

DEA and DEG capacitated to function effectively.

#### **Strategies**

i. Conduct orientation sessions for DEA and DEG

#### Target

Function of District Education Offices made as an effective secretariats to DEA and DEG.

#### **Strategies**

i. Develop capacity of EFOs on functioning as secretariat to DEG and DEA

#### Target

Functionality of clusters made effective.

#### **Strategies**

i. Capacity building of the cluster members

#### Target

Drawing and Disbursing Officers trained at the Cluster Level.

#### **Strategies**

i. Conduct training of DDOs at cluster level

7.5.2 Objective: Multi-stakeholder involvement in improvement of education in the district

# Target

Teachers' Association formally engaged in implementation of District Plan.

#### **Strategies**

- i. Ensure active participation of teacher association in DEG meeting
- ii. Review mandate of teachers' associations in a consultative process
- iii. Organize training program for teacher association to build capacity

#### Target

Existing PTSMCs revitalized as per agreed framework.

#### **Strategies**

- i. Operationalize existing PTSMCs
- ii. Impart training as per TORs contained in Balochistan compulsory Education Act 2014

#### Target

Form and strengthen 657 PTSMCs on the basis of the framework.

#### **Strategies**

- i. Formation of remaining PTSMCs
- ii. Impart training as per TORs contained in Balochistan compulsory Education Act 2014

#### Target

PTSMC Monitoring mechanism in place.

#### **Strategies**

i. Monitoring of PTSMCs on developed tools

#### 7.5.3 Objective: Overall capacity development of District Education Offices

#### Target

Implementation of recommendations of Capacity Development Plans developed in 2014.

#### **Strategies**

i. Implementation of Capacity Development Plans developed in 2014.

#### Target

Building the capacity of managers.

#### **Strategies**

- i. Develop training modules in accordance with JDs
- ii. Impart training to all EFOs

#### 7.5.4 Objective: Effective Planning and Management at District level by using data

#### Target

Training imparted on use of data in Planning and Management.

#### Strategies

- i. Prepare training plan
- ii. Impart training on data use

**7.5.5** Objective: Strengthening DEMIS to provide comprehensive qualitative data with analysis as per user needs

#### Target

Availability of data of all institutions ensured with DEMIS.

#### **Strategies**

- i. Set quality and quantity indicators through consultative process
- ii. Training on collection of data on the basis of set indicators
- iii. Analyze the data for decision making
- iv. Collating feedback to improve data quality

**7.5.6 Objective: Effective monitoring and evaluation of district education development plans by District Education Officers** 

#### Target

District education offices effectively using the indicators given in District Education development Plan.

#### **Strategies**

- i. Develop all four levels of monitoring and evaluation including the input, process, output and outcome level indicators.
- ii. Develop feedback mechanism.
- iii. Review structure approved by the Education Department and convey to the DEA.

#### 7.5.7 Objective: More efficient Financial Management at the district level

#### Target

Optimum utilization of all available funds ensured by district DDOs and check and balance mechanism in place through DEA.

#### Strategies

- i. Conduct training for DDOs on PIFRA Rules.
- ii. Develop Check and balance mechanism

#### Target

Allocation and expenditure of finances made transparent.

#### Strategies

- i. Training of relevant staff
- ii. Monthly updating the website

#### 7.5.8 Objective: Effective School Management

#### Target

Head teachers trained in school management.

- i. Impart training to Master Trainers (MT) through PITE.
- ii. Impart training to head teachers with DEDP and School development plan.

# Target

School based planning and budgeting ensured.

#### **Strategies**

- i. Prepare school development plan and update annually
- ii. Submit the plan to DEO for approval

7.5.9 Objective: Establishment of Linkages with madrassas and private schools

#### Target

Policy of linkages with madrassas communicated by the province implemented.

#### **Strategies**

i. Implement the policy framework in letter and spirit

**7.5.10** Objective: Introducing Gender balanced management approach in district management

#### Target

Gender awareness campaign introduced.

#### **Strategies**

- i. Develop a gender awareness campaign to sensitize the communities including teachers
- ii. Capacity building of females on gender awareness

#### Target

Special facilities provided to female workers in offices.

- i. Assess Needs
- ii. Plan and submit proposals to the department

# Target

Day care centers established for female officials.

- i. Assess Needs
- ii. Plan and submit proposals to the department
- iii. Provide facilities in day care centres.

**Annex 1: Results Matrices** 

Annex	1.1:	Access	and	Equity
-------	------	--------	-----	--------

Objectives	Key Targets	Indicators	Key Assumptions/	Risk Mitigation Strategy
Provision of primary	Establishment of 254 new	<u>OVI</u>	R No GIS or consolidated	Local level field surveys under the District
education	primary schools as per	254 primary schools established in	information in other formats is	Education Officers to identify settlements
opportunities to	government policy by June	communities without schools	available which creates	without schools.
every settlement	2021.	PC-1 prepared and submitted to DOS	planning problems.	
of district		New school SNE prepared and		Advocacy to provide required funds in the
		submitted to DOS	R. Budget constraints	budget in line with district education plan
		MOV		
		Approved PC-1s		
		Reflection in annual budget		
		Completion report		
		EMIS data		
Remove school	Up gradation of 96 primary	<u>OVI</u>	A. Gender imbalance	Local level feasibility criteria developed
availability gaps at	schools to middle level by	96 Schools upgraded	redressed in up-gradation	based on utilization of existing schools
primary to middle,	June,2021	PC-1 prepared and submitted to DOS	R. Feasibility criteria	
middle to secondary		New school SNE prepared and	developed at provincial level	
and secondary to		submitted to DOS	may impede the needs of the	Advocacy to provide required funds in the
higher secondary			district	budget in line with district education plan
level		MOV	R. Budget constraints	
		Approved PC-1s		
		Reflection in annual budget		
		Completion report		
		EMIS data		
	Up gradation of 12 middle	<u>OVI</u>	A. Gender imbalance	Local level feasibility criteria developed
	schools to secondary level		redressed in up-gradation	based on utilization of existing schools.
	by June, 2021	12 Schools upgraded	R. Feasibility criteria	

Objectives	Key Targets	Indicators	Key Assumptions/	Risk Mitigation Strategy
		PC-1 prepared and submitted to DOS	developed at provincial level	Advocacy to provide required funds in the
			may impede the needs of the	budget in line with district education plan
			district	
		New school SNE prepared and	Budget constraints	
		submitted to DOS		
		MOV		
		Approved PC 1s		
		Reflection in annual budget		
		Completion report		
		EMIS data		
	Up gradation of 2 high	<u>OVI</u>	A. Gender imbalance	Local level feasibility criteria developed
	schools to higher secondary	02 Schools upgraded	redressed in up-gradation	based on utilisation of existing schools
	level by June 2021	PC-1 prepared and submitted to DOS	R. Feasibility criteria	
		New school SNE prepared and	developed at provincial level	
		submitted to DOS	may impede the needs of the	Advocacy to provide required funds in the
			district	budget in line with district education plan
		MOV	Budget constraints	
		Annual Public Sector Development		
		Programme		
		EMIS data		
Optimum utilization/	Rationalize teacher	<u>OVI</u>	R. Given the low population	Review of criteria for defining utilization to
Rationalization of	deployment in schools to		densities in catchment areas	be developed to accommodate local level
existing schools	ensure optimal utilization	Rationalisation of teacher	of schools the current	variations.
	up to Dec 2016	deployment completed	variables of optimal utilization	

Objectives	Key Targets	Indicators	Key Assumptions/	Risk Mitigation Strategy
		MOV	may not be applicable to all	
			situations	
		Approved deployment plan		
		Monitoring reports	D Dest superiores of	Detailed planning and training of FEOs to
	Awareness campaign		R. Past experience of	Detailed planning and training of EFOs to
	launched in underutilized	Survey team trained and campaign	awareness campaigns has not	successfully undertake the awareness
	institutions area by	launched	paid much results because of	process.
	December , 2017		non-involvement of local	
		MOV	opinion/ leaders and lack of	Political leadership, , community, elders/
			capacity of EFOs to undertake	notables, religious leaders are involved
		Notification of survey team	the task	
		Monitoring report		
Increase number of	Up-gradation of 15% of 2	<u>OVI</u>	R. Budget Constraints	Advocacy to provide required funds in the
classrooms in	room schools i.e. 51 and		R. Capacity of district to	budget in line with district education plan
primary schools up	10% of 1 room schools i.e.	PC-1 prepared and submitted to DOS	prepare PC-1	Capacity building of EFOs of the district
to 5 rooms.	15 primary schools to 5	MOV		
	rooms school by June 2021.			
		PC-1		
Reduce Economic	Provision of one school	<u>OVI</u>	A. Provision are ensured	Advocacy to meet the provision of
Barriers to increase	meals in all schools by June		under Balochistan Compulsory	Balochistan Compulsory Act 2014
enrolment and	2021.	One meal provided in all schools	Act 2014	Education non development budget should
retention rate in			R. Budget constraints	be increased as per requirement for the
school		MOV	R Historic failures in central	implementation of the ACT.
			project based meal	
		Approved school meal plan	programmes	Develop community based program
		Monitoring report		managed by PTSMCs

Objectives	Key Targets	Indicators	Key Assumptions/	Risk Mitigation Strategy
		Budget document		
	Provision of stationery to	<u>OVI</u>	A. Provision are ensured	Advocacy to meet the provision of
	the students in all schools		under Balochistan Compulsory	Balochistan Compulsory Act 2014
	by June 2021	Stationery to the students provided in	Act 2014	Education non development budget should
		all schools	R. Budget constraints	be increased as per requirement for the
		MOV		implementation of the ACT
		Approved plan		
		Monitoring report		
		Budget document		
	Provision of transport		A. Provisions are ensured	Advocacy to meet the provision of
	facility to the students		under Balochistan Compulsory	Balochistan Compulsory Act 2014
	where required by 2021	Transportation provided to students	Act 2014	
		MOV	A Mechanism in place	Outsourcing of transportation to save high
		MOV	engaging the community in	capital and maintenance costs.
		Strategy and road map notified	implementation	
		Monitoring report	R. Budget constraints and lack	
			of management capacity	
		Budget document		
	Awareness campaign on	<u>OVI</u>	A. Mechanism to involve the	
	enhancement of girls'		community in place	
	education	Awareness enhanced		
		Female enrolment enhanced		
		MOV		

Objectives	Key Targets	Indicators	Key Assumptions/	Risk Mitigation Strategy
		Repeated survey reports		
		EMIS data		
Provision of ALP	Obtain data on out of	OVI	A Survey conducted under	
opportunities to out	school children of school		access activity.	
of school children	going age by 2017.	Data on out of school children		
		obtained		
		MOV		
		MOV		
		EMIS database		
	Establishment of 544 ALP	<u>OVI</u>	A. Policy framework for ALP	Capacity building
	centres and 449 NFE		program at provincial level	
	centers for 20% out of	Requisite ALP centres established	formulated and implemented	Advocacy to provide funds
	school children by June	MOV	A. Mechanism including	
	2021 (phase wise)		specialized learning material,	Changes in rules of business to shift ALP to
		Approved PC-1 and PC-IV	qualified trained teachers and certification has been	education department by transfer the relevant staff from social welfare to
			certification has been developed and made	education department
		Annual Public Sector Development	available.	
		Programme	A. stakeholders and	
			communities are aware of ALP	
			A. Training institute for ALP	
			staff/teachers established	
			R. Limited capacity to	
			implement the program	
			D. Financial const. 1.1	
			R. Financial constraints	

Objectives	Key Targets	Indicators	Key Assumptions/	Risk Mitigation Strategy
			R. Overlap of mandate with social welfare department	

### **Annex 1.2.1 Inclusive Education**

Objectives	Key Targets	Indicators	Key Risks	Risk Mitigation Strategy
Create capacity to	Promote ownership of	<u>OVI</u>	A. A policy regarding inclusive	Monitoring and evaluation mechanism
comprehend and	inclusive education among		education has been framed	should measure the indicators of inclusive
implement inclusive	community, Education Field	Awareness plan prepared and	and circulated to district for	education
education in schools	Officers (EFOs) teachers and	implemented	implementation.	
	head teachers by 2017	140.14	A. Introduction of inclusive	
		MOV	education in schools enhances	
		Approved awareness plan	the participation and attitude	
		Approved awareness plan	towards diversity.	
		Monitoring reports on	R. Low priority to inclusive	
		implementation	education continue due to low	
			awareness and absence of	
		Feedback report on education	support from the Politicians,	
		managers'	communities and other	
			stakeholders	
-		Progress report of EFOs		
	Continuous Professional	<u>OVI</u>	A. The district will	Use external sources for introduction of
	Development Programme		communicate the demand of	the concept in the government run pre-
	for teachers on Inclusive	Curriculum for training of teachers on	inclusion of inclusive education	service institutions.
	Education by 2018.	inclusive education developed and	concepts in courses designed	
		included in CPD.	for CPD to PITE in coordination	

Objectives	Key Targets	Indicators	Key Risks	Risk Mitigation Strategy
		MOV	with DOS.	
		CPD document	A. Education department	
		Teachers training reports.	conveys the need to HEC to include inclusive education in pre-service teacher education	
			courses.	
	Ensure community and parental participation in promotion of inclusive education by 2017	OVI PTSMCs actively involved in promotion of Inclusive Education	R Low priority and traditional delays.	Regular follow up by the district to avoid delays
		MOV		
		Minutes of PTSMC meetings		
Implement inclusive education concepts	Baseline study on school attitudes (students,	<u>OVI</u>	R. Poor internal capacity to undertake the task	Use external capacity within and outside the country to undertake the task
in schools as per National Curriculum	teachers) on inclusiveness and demography of schools	Study conducted		
	in comparison to community by Dec, 2016	<u>MOV</u> Study report		
	Training of EFOs in monitoring and mentoring			
	of inclusive education adoption in schools by March, 2017	Training imparted to EFOs on monitoring and mentoring special needs services in targeted schools		
		MOV		

Objectives	Key Targets	Indicators	Key Risks	Risk Mitigation Strategy
		Training reports		
		Attendance sheets		

#### Annex 1.2.2 Disaster Risk Reduction

Objectives	Key Targets	Indicators	Key Risks	Risk Mitigation Strategy
Institutionalize a DRR	Plan of action for risk	<u>OVI</u>	A. DRR has been made part of	Coordination among all the actors working
plan for the	prevention, reduction,		the curriculum	in the area of DRR be made with EFOs to
institutions	preparedness and school	Plan prepared		prepare plan for DRR.
	safety based on PDMA		A. The plan developed by	
	guidelines by 2017.	Training imparted to the teachers.	PDMA and school safety plan	
		Head teachers and EFOs	covers the responses of natural	
		Equipment provided to institutions	and human made disasters. It	
		Equipment provided to institutions	includes components on	
		MOV	awareness, training and	
			preparedness.	
		Approved plan	R. A large number of actors in	
			disaster management including	
		Report of awareness sessions	the Provincial Disaster	
			Management Authority	
		Report of teachers training	(PDMA) working in isolation of	
		Report of equipment distribution	the education department	
			except when physical support	
			required in disaster	
			management	

Objectives	Key Targets	Indicators	Key Assumptions/Risks	Risk Mitigation Strategy
Curriculum disseminated	Preparation of a dissemination	<u>OVI</u>	A. Basic document prepared	
to all key stakeholders	plan by Dec, 2016.	Dissemination plan developed	by BOC&S	
		and approved by the	A. Implementation in	
		competent authority	Collaboration with BOC&S,	
			PITE and DOS is ensured for	
		MOV	developing dissemination	
		Approved plan	plan (Distribution of	
			curriculum, Training of EFOs,	
			Head teacher and teachers	
			and feedback mechanism)	
Timely receipt of	Development of textbooks	<u>OVI</u>	A. The DEO has prepared	Provincial distribution plan to
textbooks by students	distribution plan including		textbook distribution	be developed in consultation
	costing by Dec, 2016.	Plan developed and approved	calendar.	with districts.
		by the competent authority	R. Delay in printing textbooks	
			at provincial level.	
		MOV	R. At provincial level no such	
			distribution plan exists.	
		Approved District distribution plan		
	Implementation of Textbooks		R. Different climatic zones	Distribution plan should be
	distribution plan by March,	<u> </u>	create bottlenecks in	developed as per academic
	2017.	100% students and schools	distribution of textbooks.	session requirement and
		received textbooks as per	R. Dependence on provincial	communicated to provincial
		their academic session's	authorities like BTBB and	authorities well in time.
		requirement each year.	Directorate of Schools	Strong follows up and tracks
		MOV		for receipt of books.
		Feedback report		

### Annex 1.2: Improving Quality Education

Objectives	Key Targets	Indicators	Key Assumptions/Risks	Risk Mitigation Strategy
	Establishment of Book banks at school level by 2017.	OVI         Strategy to establish book         banks at school level         developed by 2017.         General instruction         (notification) issued by District         officials and DOS         MOV         Copy of the order of DEA         Strategy paper         Copy of instructions issued by         DOS and district officials	<ul><li>A. Students and parents cooperation.</li><li>A. The students and parents pressurize to get new books</li></ul>	Advocacy to maintain a book bank for the benefits of new class entrants to avoid the delay from provincial level.
	Development of monitoring system and complaint redressing mechanism for timely supply of textbooks to children by 2017.	Yearly Monitoring reports         OVI         Monitoring system and complaint redressing mechanism developed.         MOV         Monitoring reports         Complaint register	<ul> <li>A. Timely supply of textbooks ensured by provincial stakeholders;</li> <li>A. Supply of textbooks to all children ensured as per academic requirement</li> </ul>	

Objectives	Key Targets	Indicators	Key Assumptions/Risks	Risk Mitigation Strategy
Contribute to	Development of Mechanism	<u>OVI</u>	A. Feedback mechanism on	BTBB and Curriculum
improvement of quality	for annual collection of		textbooks has been	authority should consider
of textbooks	feedback on textbooks by 2017.	Mechanism in place.	developed by BOC in	and incorporate the
			collaboration with DOS and	suggestions in the textbook if
		MOV	BTBB and in consultation with	valid.
		Devents on the basis of	district.	
		Reports on the basis of feedback mechanism		
			R. Responsibility of redressing	
			of any suggestions and	
			anomalies and relevant	
			changes to be incorporated in	
			the new textbooks lies with	
			provincial authorities	
Continuous professional	Carrying out a needs	<u>OVI</u>	A. Framework for needs	
development of teachers	assessment for professional		assessment prepared by	
and head teachers	development of teachers and	Need assessment of teachers	Directorate of Schools and	
	head teachers by June, 2017	and head teachers conducted.	PITE in consultation with	
			district and divisional	
		MOV	authorities.	
		Nood accordment reports	A. Needs assessment	
		Need assessment reports	conducted to look into	
			curriculum, assessments,	
			methodology, SLO based	
			subject contents, ECE and	
			Multi-grade teaching aspects	
			and needs.	
	Arrangement of district level	<u>OVI</u>	A. PITE and BOC&S extend full	
	trainings for teachers and head		cooperation.	
	teachers in coordination with	Master trainers trained at	A. Education Department and	

Objectives	Key Targets	Indicators	Key Assumptions/Risks	Risk Mitigation Strategy
	DOS and PITE by December 2018.	provincial level by PITE. Cluster based CPD implemented. <u>MOV</u>	Finance Department ensure funds for CPD.	
		Monitoring and progress reports. Training reports		
	District database of trainings	<u>OVI</u>	A. DEMIS, EMIS reports	CPD programme initiated in
	developed to ensure monitoring and avoid reappearances of teachers in trainings by June, 2018.	Database of trained teachers developed by DEMIS, EMIS and PITE on regular basis.	submitted to DOS, PITE and administrative department. A. CPD programme includes follow up.	close collaboration with all the teachers associations.
		<u>MOV</u> DEMIS, EMIS reports.	R. Influential teachers use teacher's association pressures to include their names in trainings.	
Ensure teacher availability of all subjects for all schools.	Identification of shortage of subject wise teachers by Dec, 2016.	OVI Shortage of subject wise teachers' identified by schools and district authorities.	A. Evaluation to look into arts, science and computer science streams and use standards and ratios identified in BESP.	
		MOV	A. Establish balance between demand (schools) and supply (pre-service training	
		Evaluation report.	institutions & recruitment	

Objectives	Key Targets	Indicators	Key Assumptions/Risks	Risk Mitigation Strategy
			agencies) aspects.	
	Development of redeployment	<u>OVI</u>	R. Resistance from teacher	Implementation of the plan
	plan of teachers on the basis of		association to support the	taking into confidence the
	rationalization by June 2017.	Policy for rationalization of teachers developed and approved by DEA Teachers' rationalization plan developed. Teachers' rationalization plan implemented. <u>MOV</u> Approved rationalization policy Approved rationalization plan. Implementation report.	teachers on dislocation A. Provincial government coordinates the process with districts.	teacher association
Elimination of Teacher	Carry out regular inspection to	<u>OVI</u>	A. Inspection and monitoring	Political will is required to
absenteeism	reduce teacher's absenteeism		plan will help minimize the	follow the rules.
	using ICT approaches by 2018.	Inspection and monitoring of	absenteeism of teachers in	
		teachers conducted by using	schools.	
		ICT approaches regularly.	R. Political influence and	
			pressure of teacher	

Objectives	Key Targets	Indicators	Key Assumptions/Risks	<b>Risk Mitigation Strategy</b>
		MOV	association may impede the	
			desired objectives	
		Inspection and monitoring		
		reports.		
	Operationalization of Strong	<u>OVI</u>	R Political influence and	Political will is required to
	inspection function by2018.	Inspection plan developed and	pressure of teacher	follow the rules.
		approved by DEA	association may impede the	
		Inspection plan implemented	desired objectives	
		MOV	A. Implementation of	
			inspection plan includes	
		Approved Plan	follow up.	
		Monitoring and follow up reports		
	Recruitment of replacement	OVI	R. Availability of required	Advocacy for allocation of
	teacher to fill in for teachers on		funds	fund in regular budget
	official leave (as and when	Policy and plan to recruit	A. Pool of unemployed	
	required) by 2018.	replacement teachers	graduates established at local	
			level for hiring as replacement	
		MOV	teacher	
		Approved Plan for recruitment		
Ensure an effective and	Training of head teachers and	<u>OVI</u>	A. Planning for training is	
regular formative and	teachers on curriculum based		coordinated with PITE who	
summative assessment in	assessments by 2019.	All teachers and head teachers	develop and implement the	
all schools		trained in quality based	training programme.	
		assessment.		
		Feedback mechanism		
		established		

Objectives	Key Targets	Indicators	Key Assumptions/Risks	Risk Mitigation Strategy
		MOV		
		Training, progress and feedback reports		
	Ensure all the schools conduct	<u>OVI</u>		
	formative and summative			
	assessments by 2019.	Regular monitoring of formative and summative assessments conducted by EFOs.		
		MOV		
		School results profile		
		Monitoring report		
	Prepare database of formative	<u>OVI</u>	A. EMIS & DEMIS include	Training to staff in the
	& summative assessments in coordination with schools by 2019.	Information in EMIS included through addition of relevant questions.	subset of quality of assessments data in their proforma. R. Dearth of qualified human resource at district level	relevant field
		EMIS and DEMIS Reports.		
	Analyze data of formative &	<u>OVI</u>	A. DOS provides feedback on	Induct qualified human
	summative assessments and		assessment results to district	resource for analysis of
	provide feedback to schools by 2019	All district officials and head teachers trained in analysis of assessment data.	and schools regularly. R. Dearth of qualified human	assessment results or outsource the task.
		Assessment results analysed	resource at district and provincial level to take up this	

Objectives	Key Targets	Indicators	Key Assumptions/Risks	<b>Risk Mitigation Strategy</b>
		by district officials and head teachers and conveyed to DOS on regular basis.	huge task.	
		MOV		
		Training and progress reports.		
		Analytical report on assessments.		
		EMIS, DEMIS reports.		
	Develop and implement	<u>OVI</u>	A. District administration to	
	vigilance and monitoring		extend maximum cooperation	
	system to control cheating in exams conducted by districts by 2017.	Vigilance & monitoring system developed and introduced in the district.	to eradicate cheating in exams.	
		Rules for conduct of examination framed and approved		
		MOV		
		Monitoring and feedback reports.		
		Copy of rules		

Objectives	Key Targets	Indicators	Key Assumptions/Risks	Risk Mitigation Strategy
	<b>Key Targets</b> Create political and social support to control cheating by 2017.	Indicators         OVI         Advocacy and awareness         campaign designed and         implemented.         MOV         Advocacy materials, workshop         and seminar reports, media         clipping.	Key Assumptions/RisksA. Advocacy and awarenesscampaign include cornermeetings, workshops, andseminars at district level.A. Electronic and print mediaused for advocacy andawareness.	KISK Miltigation Strategy
			A. Community is mobilized to cooperate in curbing the cheating menace.	
Ensure conducive learning environment in all schools	Prepare school development plan for all schools by December 2016.	<u>OVI</u> School development plans prepared. <u>MOV</u>	A. Head teachers develop district plans in collaboration with DEO office.	
		Progress reports. Approved School development plans		
	Provision of additional classrooms in overcrowded schools by 2018.	OVI PC-1 prepared and submitted to DOS. Additional classrooms	R. Budget constraints R. capacity of District office to prepare PC1	Advocacy to increase financial resources CPD to enhance the capacity of District office

Objectives	Key Targets	Indicators	Key Assumptions/Risks	Risk Mitigation Strategy
		constructed and functionalized in overcrowded schools.		
		MOV		
		Budget release.		
		PC-1s.		
		PC-IVs		
		DEMIS report.		
	Provision of non-salary budget to maintain classrooms by 2018	OVI	A. Non-salary budgetary need for schools identified.	Advocacy to increase financial resources
		Funds available for regular maintenance and repair of existing classrooms.	R Budget constraints	
		MOV		
		Budget release		
	Provision of all required physical facilities in the schools and replenishment of consumable facilities by 2018.	OVI Required physical facilities needed in schools ascertained and listed.	<ul> <li>A. Plan for replenishment of physical facilities prepared by</li> <li>DOS in consultation with district education offices.</li> <li>R. Budget constraints</li> </ul>	Advocacy to increase financial resources
		Cost estimates prepared for provision of physical facilities and conveyed to province through district		

Key Targets	Indicators	Key Assumptions/Risks	Risk Mitigation Strategy
	administration.		
	MOV		
	List of required facilities.		
	Cost estimates.		
	Budget release.		
	Progress reports.		
Improve learning environment	<u>OVI</u>	A. Training to be provided	
and mentoring		-	
		approach.	
schools by December 2017.			
	MOV		
	Training and progress reports.		
Introduce effective and	<u>OVI</u>		
-			
•	schools.		
December 2017.			
	MOV		
Provision of non-colory budget		A Drovision of non-salary	
-	Budget is allocated for co-	utilization improve the quality	
	Improve learning environment and mentoring practices/approaches in all schools by December 2017.	administration.         MOV         List of required facilities.         Cost estimates.         Budget release.         Progress reports.         Improve learning environment and mentoring practices/approaches in all schools by December 2017.       OVI         Training in techniques of mentoring/peers approach provided to the teachers.         MOV         Training and progress reports.         MOV         Introduce effective and collaborative management practices among teachers and head teachers in all schools by December 2017.         MOV         MOV         Provision of non-salary budget for conducting co-curricular	administration.       MOV         List of required facilities.       Cost estimates.         Budget release.       Progress reports.         Improve learning environment and mentoring practices/approaches in all schools by December 2017.       OVI       A. Training to be provided through cluster based approach.         Introduce effective and collaborative management practices among teachers and head teachers in all schools by December 2017.       OVI       Regular meetings of staff and head teachers convened in all schools.         Introduce effective and collaborative management practices anong teachers and head teachers in all schools.       MOV       A. Provision of non-salary budget for conducting co-curricular         Provision of non-salary budget for conducting co-curricular       OVI       A. Provision of non-salary

Objectives	Key Targets	Indicators	Key Assumptions/Risks	Risk Mitigation Strategy
	2018.	curricular activities for all schools. <u>MOV</u> Non-development budget	of education.	
		document. Budget release.		
	Conduct regular co-curricular		A. Students receive training in	
	activities in all schools by	<u> </u>	school from the civil defense	
	December 2016.	Plans prepared for co- curricular activities in schools by head teachers and submitted to DEO office.	officials, health officials and D.R.R. A. Students get	
		School clubs established in all schools.	recruited/registered as boy scouts and girl guides.	
		MOV		
		Notification of week reserved for co-curricular activities.		
		School clubs activity reports.		
		Co-curricular plans.		
		Students' participation lists and prize distribution day report.		

Objectives	Key Targets	Indicators	Key Assumptions/Risks	<b>Risk Mitigation Strategy</b>
		Physical monitoring and visits of schools and visit reports		
	Prepare and conduct awareness	<u>OVI</u>	A. Advocacy and awareness	
	campaign against corporal		campaign include corner	
	punishment by December 2017.	Awareness campaign designed and implemented.	meetings, workshops, and seminars at district and school	
		Electronic and paper media taken on board for the purpose of advocacy and awareness.	levels.	
		MOV		
		Advocacy materials, workshop and seminar reports, media clipping.		
	Ensure eradication of corporal	<u>OVI</u>	A. Community cooperate in	
	punishment from all schools in		eradication of corporal	
	the district by December 2017.	Orders of the provincial	punishment, if found	
		education department about eradication of corporal	necessary, actions should be	
		eradication of corporal punishment strictly followed by all the schools.	conveyed to competent authority.	
		Effective monitoring system in place for eradication of	A. PTSMCs to be involved in the monitoring process along	
		corporal punishment in all schools.	with the EFOs.	
		MOV		

Objectives	Key Targets	Indicators	Key Assumptions/Risks	Risk Mitigation Strategy
		Office order and notifications.		
		Monitoring reports and complaints received and redressed.		
Counselling for students	Develop Counselling Units at	<u>OVI</u>	A. Counselling framework	
of middle to higher	district levels by December		prepared in consultation with	
secondary schools for better career choices	2017.	Plan for introduction of district counselling units approved and implemented	potential employers and higher education authorities.	
		MOV		
		Approved plan		
		Monitoring reports		
	Training of Head teachers in counseling by December 2017.	<u>OVI</u>		
		Training imparted to head teachers		
		MOV		
		Training reports		
Ensure availability of	Establish new libraries in	<u>OVI</u>	A. Standards and benchmarks	
functional libraries and	schools (where needed) and		prepared and notified on use	
laboratories in all schools	make functional the existing	Functional libraries in all	of libraries.	
	school librariesby 2018.	schools.	A. Funds are released for	
			replenishment of libraries	

Objectives	Key Targets	Indicators	Key Assumptions/Risks	Risk Mitigation Strategy
		Funds provided to establish	A. Sustainability ensured by	Training and incentive to the
		new libraries in all schools.	allocating funds in non-	teacher in-charge of library.
			development/recurring	
		MOV	budget.	
			R Teachers will hesitate to	
		Libraries functionalized	perform additional duty	
		Budget release.		
		Library registers.		
	Ensure laboratories in existing	<u>OVI</u>	A. Standards and benchmarks	
	schools are functional by 2018.		prepared and notified on use	
		Functional laboratories in all	of and replenishment of	
		schools	laboratories.	
			A Funds are released for	
		MOV	replenishment of laboratory	
		Monitoring reports on	material	
		laboratories		

Objectives	Key Targets	Indicators	Key Risks	<b>Risk Mitigation Strategy</b>
Introduce Early Childhood Education in the district	Aware the stakeholders of ECE Policy by Dec, 2016.	<u>OVI</u> Awareness raising program of ECE developed <u>MOV</u> Report of awareness sessions	<ul> <li>A. The provincial government has developed a policy on ECE and circulated to the district.</li> <li>A. DOS coordinates with the district and divisional levels in preparation of awareness campaign</li> </ul>	
	Introduce ECE in at least 30% (171) existing schools by 2017.	OVI PC-1 prepared and submitted to DOS Development budget allocated in the PSDP for establishment of ECE classes in schools. MOV Approved criteria for selection of schools Approved PC-1 Annual Budget Book	<ul> <li>A. Budget for ECE allocated by the government of Balochistan</li> <li>A. 50% (86) primary schools with existing/available classrooms and 50% (85) for construction of new classes (60% boys &amp; 40% girls) identified for introduction of ECE.</li> <li>A. ECE classes are being monitored</li> <li>R. Low current capacity and comprehension of ECE among teachers, teacher.</li> </ul>	Inclusion of ECE related courses in pre-service and in service teacher trainings. Workshops on ECE with teachers, head teachers and field officers in districts.
	All new schools to have ECE set ups by 2018.	OVI Policy approved for new schools MOV	A. Funds are available.	

# Annex 1.2.1: Early Childhood Education

Objectives	Key Targets	Indicators	Key Risks	Risk Mitigation Strategy
		Approved PC-1s		
	Recruitment of staff in		A. Funds are available	
	selected schools by 2018.			
		SNE for the recruitment of		
		teaching and non-teaching staff prepared and submitted to DOS		
		Recruitment process of teachers		
		completed phase wise		
		Required teachers deployed		
		MOV		
		Approved SNE		
		List of recruited teachers		
	Organize Training of teachers	EMIS report OVI	A. PITE has developed the	Advocacy at provincial level for
	on ECE concepts by 2018.		training modules based on ECE	provision of financial resources.
		ECE teacher Training plan	curriculum.	P
		approved		
		MOV	A. PEACE/BOC has developed the Standards and tools for	
		Approved plan.	assessment of ECE classes.	
		ECE teachers training report.		
		List of trained teachers	R. Non provision of ECE budget	
			may hamper the activity	

Objectives	Key Targets	Indicators	Key Risks	Risk Mitigation Strategy
	Ensure community and	<u>OVI</u>	A. the education department	Over haul of the community
	parental participation in ECE		has notified ToRs of PTSMC	support system in education in
	by July 2017	Resource person nominated and list submitted to PITE	members with reference to ECE.	Balochistan
		Training plan prepared	A. PITE has developed Training packages for capacity building	
		Training imparted to PTSMCs	of PTSMCs in ECE context.	
		MOV		
		List of resource persons		
		Training Plan		
		Training reports		
School health and nutrition	Health awareness of parents,	<u>OVI</u>	A. Awareness programme	
services for ECE children	teachers and students by 2018		developed by Health	
		Health awareness programme	Department (PPHI) in	
		developed	consultation with Department	
		MOV	of Education	
			R. No existing coordination	Institutitonalise a coordination
		Approved awareness plan	mechanism between the Departments of Education and	mechanism between health and education departments
		Implementation/monitoring reports	Health.	
	Development of student	<u>OVI</u>	A Health screening process	
	health profile by 2018		employed by PPHI in	
		Health profile developed	coordination with the Department of Health.	

Objectives	Key Targets	Indicators	Key Risks	Risk Mitigation Strategy
		MOV		
		Database of health profile (EMIS		
		data)		
ECE support and monitoring	Training of EFOs in	<u>OVI</u>	A EFOs trained in monitoring	
	monitoring and mentoring of		of ECEs	
	ECE teachers by 2018	Mentoring and monitoring plans initiated.		
		MOV		
		List of Trainees		
		Training reports.		

Objectives	Key Targets	Indicators	Assumptions/Key Risks	Risk Mitigation Strategy
Capacitate the district	Capacitate DEA and DEG to	<u>OVI</u>	A DEA and DEGs function as	Teachers' associations, political
to function effectively	function effectively by 2017.		oversight bodies for	leadership, civil society and
in the newly		DEA and DEG orientated on their powers,	implementation of DEDP.	media are involved to dilute the
decentralised		responsibilities and functions.	A. Linkages among DEA, DEG	pressures.
framework.		1401/	and district counsel (local	Teachers' associations will be
		MOV	government) strengthened for	positively engaged in the
		Report on orientation sessions	the improvement of	reform process.
			education.	
				At provincial level the advisory
			R Strong resistance by	committee/oversight
			teachers association and	committee should bound the
			political pressures to change	provincial stakeholders to
			the status quo	provide immediate feedback on
				the recommendations made by
			R The recommendation made	district authorities coordination
			by DEA and communicated to	mechanism will be
			the province are not actively	strengthened through
			responded.	enforcement
			R Lack of coordination at	
			school-cluster, cluster-district and district-province level	
	District Education Offices	<u>OVI</u>	The secretariat to DEG and	
	function as effective		DEA prepares agendas,	
	secretariats to DEA and DEG	Capacity of EFOs developed on	working papers for the	
	by 2017	functioning the DEO office as secretariat	meetings of the forums and	
	5y 2017	to DEG and DEA	issue minutes of the meetings.	
			issue minutes of the meetings.	

## Annex 1.3: Governance & Management

Objectives	Key Targets	Indicators	Assumptions/Key Risks	Risk Mitigation Strategy
		<u>MOV</u> Training reports		
	Ensure effective functionality of clusters by 2017	<u>OVI</u> Clusters made functional <u>MOV</u> Reports on cluster activities	A. Clusters established and responsibilities notified	
	Training of Drawing and Disbursing Officers at the Cluster Level 2018.	OVI Trainings for DDOs conducted MOV Training reports		
Multi-stakeholder involvement in improvement of education in the district	Formal engagement of Teachers' Association in implementation of District Plan by Sep 2016.	OVIActive participation of TeachersAssociation representatives in DEG forplanning, implementation andmonitoring.MOVMinutes of the meeting	<ul> <li>A. Teachers voice is confirmed in implementation of DEDP</li> <li>A. The district education department have contacted the provincial government to define the role of Teacher Association</li> <li>R. Teachers association not oriented to, nor trained for, reform process</li> </ul>	The provincial government and districts take effective measures in collaboration with Teacher Associations and help them to transform their role as Association.
	Revitalization of existing PTSMCs as per agreed framework by December 2016.	OVI Existing PTSMCs operationalized by EFOs through the approved process	A. Terms of reference for PTSMCs are revised. Trainings provided to PTSMCs.	

Objectives	Key Targets	Indicators	Assumptions/Key Risks	Risk Mitigation Strategy
		Training imparted as per TORs contained in Balochistan compulsory Education Act 2014,		
		MOV		
		Progress report on revitalization of PTSMCs		
		Training report		
	Formation and strengthening	<u>OVI</u>		
	of 657 PTSMCs on the basis			
	of frame work by December	Remaining PTSMCs formed by EFOs through the approved process.		
	2021.	through the approved process.		
		Existing PTSMCs Strengthened		
		Training imparted as per TORs contained in Balochistan compulsory Education Act 2014.		
		MOV		
		Progress report of PTSMCs Formed		
		Training report		
	PTSMC Monitoring		R. Slow process in developing	
	mechanism in place by June 2018	Tools developed by education department.	the tools by the relevant organization	accelerated to improve the monitoring of institutions

Objectives	Key Targets	Indicators	Assumptions/Key Risks	<b>Risk Mitigation Strategy</b>
		MOV		
		Tools available		
		Monitoring reports		
Overall capacity	Implement the	<u>OVI</u>	A. Implementation of CD Plan includes restructuring and	
development of District Education	recommendations of Capacity Development Plans	Capacity development plan implemented	revised job descriptions	
Offices	developed in 2014 by 2017	MOV		
		Implementation reports		
	Building the capacity of managers by March 2017	OVI	A. The Directorate of Professional Development	
		Training modules in accordance with JDs developed in collaboration with Directorate of professional development.	has already developed a training programme.	
		Training imparted to all EFOs.		
		MOV		
		Modules		
		Training Reports		
Effective Planning and	Training of EFOs in data use	<u>OVI</u>	R. A culture of oral	Direction on data use by the
Management at District level by using	by 2017.	Training and awareness plan prepared	information relay and low data use impedes the shift	District Education Authority (DEA)
data		Training imparted on data use		

Objectives	Key Targets	Indicators	Assumptions/Key Risks	Risk Mitigation Strategy
		MOV		
		Training reports		
Strengthening DEMIS	Ensure availability of data of	<u>OVI</u>	R. Limited data on quality	
to provide	all institutions with DEMIS by		produced	including SLOs, as assessed by
comprehensive	Dec 2016.	DEMIS database developed		PEAC and teacher training.
qualitative data with		MOV		
analysis as per user needs				
neeus		EMIS report		
Effective monitoring	District education offices	<u>OVI</u>	A. By using monitoring and	An output and outcome based
and evaluation of	effectively use indicators		evaluation tools the	monitoring and evaluation
district education	given in District Education	Indicators used	performance of institutions	process will be invigorated
development plans by	development Plan by 2017.	MOV	improves resultantly the	through CPD programs
District Education			realistic planning and	
Officers		Operational plans and monitoring reports	management is in place R. Weak mechanism of	
			monitoring and evaluation	
		Minutes of DEG and DEA meetings.	that depends mostly on input	
			related partial information.	
More efficient	Ensure optimum utilization of	<u>OVI</u>	A. PIFRA authorities	Well informed mechanism will
Financial Management	all available funds by district		cooperate to train district	be developed for utilization of
at the district level	DDOs and check and balance	All DDOs trained on PIFRA Rules	specified stakeholders	all incoming funds e.g.
	mechanism in place through		A. The ToR of DEA are	parliamentarian, PSDP,
	DEA by 2018.	Check and balance mechanism developed and implemented	revisited and monitoring of	Donors/NGOs and other
		developed and implemented	utilization of funds	sources etc. to ensure its
		MOV	incorporated	proper utilization by DEA.
			R. As the DEA is not aware of	
		Training reports	the funds allocated through	

Objectives	Key Targets	Indicators	Assumptions/Key Risks	<b>Risk Mitigation Strategy</b>
		Mechanism notification	PSDP and other sources,	
			therefore appropriate	
			utilization of funds cannot be	
			ensured	
	More transparent allocation	<u>OVI</u>	A. District government has its	
	and expenditure of finances		own website.	
	by 2018	Availability of monthly accounts on		
		website of the education department		
		MOV		
		Website of the Department of Secondary		
		Education		
Effective School	Training of Head teachers in	<u>OVI</u>		
Management	school management by June,			
	2017.	Training imparted to head teachers		
		MOV		
		Training reports		
	Ensure school based planning			
	and budgeting by Dec, 2017.	School development plans approved		
		MOV		
		Approved School Development plans		
Establishment of	Implement the policy of	OVI	R. slow process in developing	Expedite the process of
Linkages with	linkages with madrassas		the policy framework is	developing policy framework
madrassas and private	communicated by the	District education department	effecting the coordination	
schools	province.	implemented the policy framework in	among public, private and	

	Key Targets	Indicators	Assumptions/Key Risks	<b>Risk Mitigation Strategy</b>
		letter and spirit	madrassa	
		MOV		
		Policy framework		
		Report of implementation		
Introducing Gender	Introducing gender	<u>OVI</u>	R. Resistance by the officials in	Strong and regular messages
balanced	awareness campaign by		power.	from the department
management	December 2017.	communities including teachers	R. Non provision of conducive	
approach in district		sensitized	environment to females to	
management		The assignment of capacity building of female accomplished	work	
		MOV		
		Reports of seminars and trainings		
	Provision of special facilities	<u>OVI</u>	R. Budget constraints	Advocacy to meet the target set
	for female workers in offices			in DEDP
	by December 2017.	Needs assessed		
		Planning made and proposals submitted to the department		
		MOV		
		Need assessment report		
	Establish day care centres for	<u>OVI</u>	R. Budget constraints	Advocate the government
	female officials by December			machinery to meet the targets
	2017.	Needs assessed		set in DEDP

Objectives	Key Targets	Indicators	Assumptions/Key Risks	Risk Mitigation Strategy
		Planning made and proposals submitted to the department		
		MOV		
		Need assessment report		
		Physical inspection of facilities		

**Annex 2: Implementation Matrices** 

## Annex 2.1: Access and Equity

			Cost (In		-	Timeframe			
Purpose	Results	Activities	Million Pak Rs.)	2016-17	2017-18	2018-19	2019-20	2020-21	Responsibility
Provision of primary education opportunities to	254 new primary schools established as per government policy of by June	Develop a criterion for selection of site for opening of primary schools		х	х	х	х		DOS/Edn Deptt
every settlement of district	2021	Identify locations without primary schools through EFOs by December 2016		х	x				DOS/DEO
		Prepare phase wise implementation plan in collaboration with education department			х	х	х	х	DOS, C&W Deptt, Education Deptt, DEO
		Recruit local teachers as per government policy by December every year			x	х	Х	x	DOS/DEO
Remove school availability gaps at primary to middle, middle	96 primary schools upgraded to middle level by June 2021	Develop a criterion and prioritize selection of primary school for up- gradation		Х					DOS/DEA/Edn Deptt

			Cost (In		٦	ſimeframe			
Purpose	Results	Activities	Million Pak Rs.)	2016-17	2017-18	2018-19	2019-20	2020-21	Responsibility
to secondary and secondary to higher secondary level		Prepare an up- gradation plan in consultation with DOS		х					DOS/DEA
		Implement the plan in phases by December every year		х	х	Х	Х	х	DOS/DEA
		Preparation of SNE and submit to DOS		х					DOS/DEO
		Recruitment of Teachers by December every year starting from 2017			х	x	x	x	DEO/DOS
		Infrastructure Cost							
	12 middle schools upgraded to secondary level by June 2021	Develop a criterion and prioritize selection of middle school for up- gradation		х					DOS/DEA

			Cost (In		٦	limeframe			
Purpose	Results	Activities	Million Pak Rs.)	2016-17	2017-18	2018-19	2019-20	2020-21	Responsibility
		Preparation an up- gradation plan in consultation with DOS		х					DOS/DEA
		Preparation of SNE and submit to DOS		х					DOS/DEO
		Recruitment of Teachers by December every year			Х	Х	Х	Х	DOS/DEA
		Infrastructure Cost							
	2 high schools upgraded to higher secondary level by	Develop a criterion for the selection of high schools for up- gradation Oct 2016		х					DOS/DEA
	June 2021.	Prepare and submit SNE to DOS for creation of essential staff by December every year			х	х	х	х	DOS/DEA
		Deployment of Teachers			х	Х	Х	Х	DOS/DEA

			Cost (In		-	Гimeframe			
Purpose	Results	Activities	Million Pak Rs.)	2016-17	2017-18	2018-19	2019-20	2020-21	Responsibility
Optimum utilization/ Rationalization	Teachers deployment rationalized in schools to ensure	Conduct survey of teacher deployed in schools		х					DEO
of existing schools	optimum utilization by Oct, 2016	Develop a strategy for rationalization		х					DEA
	Awareness campaign launched in the district with underutilized	Prepare plan for awareness campaign in consultation with local PTSMCs by Dec, 2016		x					DEA/PTSMCs
	institutions by December , 2017	Implement plan of awareness campaign with assistance of PTSMCs			Х	х	х	x	DEA/PTSMCs
Increase number of classrooms up to 5 rooms in primary schools (where required)	51 (15%) of 2 rooms and 15 (10%) of one room primary schools upgraded to 5 rooms schools (where required) by June 2021.	Prepare plan for construction of additional rooms in 51 primary schools having 2 rooms and 15 having 1 room, as government policy (phase wise)		x					DEA/DOS

			Cost (In			Timeframe			
Purpose	Results	Activities	Million Pak Rs.)	2016-17	2017-18	2018-19	2019-20	2020-21	Responsibility
		Submit the Plan to DOS for approval		х					DEA, DEO, DOS
		Implement plan as per approval		х	х	x	х	х	C&W Deptt, DEA, Edn Deptt
Reduce economic and social barriers to school entry and	One school meal provided to the students in all schools by June 2021	Prepare school meal plan and submit to education deptt		х					DEA /DOS
continuation		Implement the plan as approved			х	x	х	x	DEO
	Stationery provided to the students in all schools by 2021	Prepare plan and submit to education deptt			x				DEA/DOS
		Implement the plan as approved				x	x	x	DEO
	Transport facility	Identify schools for the		x					DEA/DEO

			Cost (In		-	Timeframe			
Purpose	Results	Activities	Million Pak Rs.)	2016-17	2017-18	2018-19	2019-20	2020-21	Responsibility
	provided to the students where	Provision of transport							
	required by June 2021	Prepare plan for provision transport to the students and submit to DOS			x				DEA
		Implement the plan as approved by by the government				x	х	x	DOS/DEO
		Conduct monitoring and evaluation of the plan				x	х	x	DEA/DEO
	Awareness campaign on enhancement of girls' education	Prepare plan to launch awareness campaign in the district		х					DEA/PTSMCs
	conducted by 2018	Implement the awareness campaign			х				DEA/DEO/PTSMCs
		Develop a feedback mechanism			х	x	x	х	DEA/DEO

			Cost (In		1	limeframe			
Purpose	Results	Activities	Million Pak Rs.)	2016-17	2017-18	2018-19	2019-20	2020-21	Responsibility
Provision of ALP opportunities to out of school	Data on out of school children of school going age obtained by 2017.	Obtain data of out of school children from available sources		х					DEA/DEO
children	544 ALP centres established by June 2021 (phase wise)	Prepare a plan to establish ALP centers (phase wise)		х					Edn: Deptt/DOS/ DEA
		Conduct awareness sessions with communities/PTSMCs			х				DEA/DEO
		Establish 449 NFE centres to provide access to 20% out of school adolescents			х				DOS /DEA / NEF

	Cost In Billions (P	'KR)			
Cost In Billions (PKRTotalY1Y2Y3Y4Total Access and EquityImage: Second Seco			Y5		
Total Access and Equity					
Recurrent:					
Primary					
Middle					
High					
NFE Teachers					
Development Cost					
Construction (New Bldg/Add: Rooms):					
Primary Schools					
Middle Schools					
High Schools					
NFE Schools					
Additional Rooms (P+M+H)					
Material Cost (30% construction Cost)					
Teachers Training					
Text Books					
System Strengthening Cost					
Total Access and Equity					

Durran	Deculto	Activities	Cost (In Million		٦	Timeframe			Deenensihilitu
Purpose	Results	Activities	Pak Rs.)	2016-17	2017-18	2018-19	2019-20	2020-21	Responsibility
Create capacity to comprehend and implement	Education Field Officers (EFOs), DEA members, teachers	Prepare plan for awareness	Minimal Cost	х					DOE/ DEA/Edn Deptt
inclusive education in schools	have understanding v and ownership of inclusive education C	Conduct seminars and workshops			x				DEA/DOS/PITE
	-	Conduct monitoring and obtain Feedback from attendees of the awareness process	Minimal Cost		x				DEO/PITE
	Continuous Professional Development	Develop curriculum for training of teachers on inclusive education		х					PITE/DEO
	Programme for teachers on Inclusive Education developed by 2018	Ensure inclusion of curriculum on inclusive education in CPD		x					DEO/BOCS/BTBB/DOS
	Community and parental participation ensured in inclusive education by 2017.	Revisit ToRs of PTSMCs and suggest the education deptt to cover inclusive education in the ToRs		x					DOE/DEA
		Conduct Training for capacity building of PTSMCs in context of inclusive education.			x				DEO/PITE

Durnaca	Results	Activities	Cost (In Million		٦	Timeframe			Responsibility
Purpose	Results	Activities	Pak Rs.)	2016-17	2017-18	2018-19	2019-20	2020-21	Responsibility
		Conduct monitoring	Cost to be						
		and reporting	covered under		Х				
			PTSMCs capacity						DEO/DOS/PITE
			building program						
Implementation	Baseline study on	Terms of reference to							DOE/DOS /PITE
of inclusive	Participation of	provide facilities in	Minimal Cost	х					
education	excluded population	schools.							
concepts in	in schools carried								
schools	out. by Dec, 2016								
	Training of EFOs in	Conduct training on							
	monitoring and	inclusive education for			Х				DEO/PITE
	mentoring of	the teachers and field							DEO/FILE
	inclusive education	staff							
	adoption in schools	Conduct monitoring							
	conducted by March,	and feedback			Х				DEO/PITE
	2017								

	Cost in Billions Pak Rs.											
Total Estimated Cost         0.130         0.005         0.025         0.042         0.042         0.017												
Material Cost												
Training Cost												
Other development Cost												

Purpose	Results	Activities	Cost (in Million		Т	imeframe			Responsible
			Pak Rs.)	2016-17	2017-18	2018-19	2019-20	2020-21	
Institutionalize a DRR plan for the institutions	Plan developed for risk prevention, reduction, preparedness and	Prepare a DRR plan in consultation with DEA, EFOs and head teachers		Х					DEO/ DEA/PDMA
school safety ba	school safety based on PDMA guidelines	Organize awareness sessions with students, head teachers, community and teachers		X					DEO/Head teachers
		Organize training for the teachers, head teachers and EFOs on DRR	Cost to be covered under Governance and Management	Х					DEO/PITE
		Provide necessary equipment to schools	Cost to be covered under Governance and Management		Х				DOS/DEO
		Implement DRR Plan by June, 2017	Cost to be determined by CD plan		х				DEA/DOS/DEO

## Annex 2.1.2: Disaster Risk Reduction (DRR)

Total DRR Cost						
	Total	Year 1	Year 2	Year 3	Year 4	Year 5
Total DRR Cost in						
Billions (Pak Rs.)						

## Annex 2.2 : Quality Education

Purpose	Results	Activities	Cost (in		Ti	meframe	9		Responsible
			Million Pak Rs.)	2016-17	2017- 18	2018- 19	2019- 20	2020- 21	
Curriculum disseminated to all key stakeholders	Dissemination plan developed in collaboration with BOC	Team set up for preparation of dissemination plan		х					BOC/DOS/DOC/DEA/DEO
&S by Dec 2016	&S by Dec 2016	Approval of plan by the DEA by Aug 2016		х					DEA
		Awareness workshops at clusters level for all educational levels and EFOs			x				BOC/DOS/DOC/DEO
		Follow up of curriculum dissemination			х				DEO
Timely receipt of textbooks by students	Textbooks distribution plan developed including costing of transportation by Dec, 2016.	Develop Textbook Distribution Calendar		Х					DEO/DOS
	Textbooks distribution plan implemented by March, 2017.	Distribution of textbooks as per calendar			х				DEO/DOS

	Book bank established			Х				DEO/Head Teacher/PTSMC
	at school level by 2017.	Provision of						
		space/furniture (Almirah)						
		by head teacher						
		Awareness to teachers						Head Teacher/PTSMC
		and students		Х				
		Formation of committee						
		at school level for		Х				Head teacher
		preparation of procedures						
		Monitoring by Head						
		teachers and EFOs		Х	Х	Х	х	DEO/Head Teacher
	Monitoring, Complaint	Develop a monitoring						Head Teacher PTSMCs,
	and redressing	mechanism involving EFOs		Х				EFO, and EMIS
	mechanism established	and respective head						
	for timely supply of	teachers to ensure timely						
	textbooks to the	supply of textbook to the						
	children by 2017.	students by Dec, 2016.						
		Establish Complaint and						
		redressing mechanism at		Х				DEO/Head Teacher/EMIS
		school and , DEO, level						
Contribute to	Mechanism for annual	Develop mechanism for			_	_		DEO/BTBB/BOCS
improvement of	collection of feedback	annual feedback collection		х	Х	Х	X	
quality of textbooks	on textbooks	on textbooks						
	developed by 2017.							

Continuous	Carried out a needs	Need assessment of			DEO/I	PITE
professional	assessment for	teachers and head	Х			
development of	professional	teachers on sampling basis				
teachers and head	development of					
teachers	teachers and head					
	teachers by June,					
	2017.					
	District level trainings	Training of master trainer			PITE/I	DOS/DEO
	for teachers and head	through PITE		Х		
	teachers arranged in					
	coordination with DOS	Training of teachers and				
	and PITE by June,	head teachers by adopting		Х	PITE/I	DOS/DEO
	2018.	cluster approach by				
		December				
	District data base of	Develop the Database of			DEO/I	DEMIS
	trainings developed to	trained teachers at district		Х		
	ensure monitoring and	level by DEMIS				
	avoid reappearances of					
	teachers in trainings by					
	June, 2018.					
	Subject wise Shortage	Identify subject wise			Head	teachers, DEO
Ensure teacher	of teachers identified	shortage of teachers	Х			
availability in all	by Dec, 2016.					
Subjects for all						
schools	Redeployment plan of	Develop a Policy for			DEO/I	DEG
	teachers developed on	rationalization of teachers	Х			
	the basis of	redeployment in				
	rationalization by	coordination with DOS				
	June, 2017.	Prepare rationalization	х		DEA	
		plan of teachers	Λ			
		deployment				

		Approval by the DEA Implementation of plan	X	X		DEO/DEA DEA
Elimination of Teacher absenteeism	ICT approaches developed to reduce teachers absenteeism by 2018.	Monitoring of ICT Implementation of inspection function y		x		EDO/DOS
	Strong inspection function operationalized by	Develop Inspection plan	 х			DEO
	2018	Implement the inspection plan		х		DEO, DEA
	Pool of replacement teachers established to fill in for teachers on official leave (as and	Establish a pool of unemployed graduates at local level for hiring as replacement teacher	х			Education Deptt/DEO
	when required) recruited by 2018	Develop a strategy for recruitment of replacement teachers		х		DOS/DEO

Ensure an effective and regular formative and summative assessment in all schools	All teachers and head teachers trained in formative and summative based assessment by 2019.	Prepare a plan for teachers, head teachers, EFOs to participate in the training on assessment conducted by PITE	Cost included in CPD Plan	x		DEA/PITE/BEAC
		Implement the training plan			х	DEO/PITE
		Follow up of the trainings			х	DEO/PITE
		Review the inspection Performa to include assessment indicator			х	PITE
	All the schools conducted formative and summative	Preparation of monitoring mechanism		х		DEO/BOCS
	assessments by 2019.	Implementation of monitoring plan			х	DEO/BOCS
	Data base of formative and Summative assessments in coordination with all	Establish database of formative and summative assessments in coordination with DEMIS			х	DEO/DEMIS
	schools developed by 2019	by June				

DataAnalysisofformative&summativeassessmentsmade	Training of EFOs and head teachers in analysis of assessment data		х		PITE
feedback provided to schools by 2019.	Analysis of assessment result by DEO and head teachers		Х		DEO/DEMIS
	Submit the result to DOS		х		DEO/Head Teacher
Curriculum based summative assessment of class V and VIII ensured by 2017	Training to all paper setters of class V and VIII in curriculum based summative assessments by 2017.		х		PITE/BEAC
Vigilance and monitoring system to control cheating in	Develop Vigilance & monitoring system	х			DEO/DEA
exams developed and implemented by 2017.	Implement Vigilance & monitoring system in all district level exams by		х		DEO/DEA
Political and social support created to control cheating by 2017.	Prepare a plan to obtain political and social support for control of cheating	Х			DEO/DEG

		Launch advocacy and awareness campaign for control of cheating in the institutions by			x	DEO/Head Teacher
		Mobilize the community against cheating through electronic and print media			x	DEO/DOS
Ensure conducive learning environment in schools	School development plan prepared for all schools by Dec, 2016.	Conduct training for DEO and head teachers for preparation of school development plan		Х		DOS/DOC/PITE
		Prepare school development plan as per standard format	(Should also be included in Governance)			Head Teacher
		submit the plan to DEA		х		Head Teacher
	Additional classrooms in overcrowded schools constructed by	Mapping of school population and physical facilities through PTSMCs		Х		DEO/Head Teacher/PTSMC
	2018.	Prepare PC-1 For additional classroom in overcrowded schools			x	DEO

	Submit PC-1 for approval			х				DEO
Non salary needs for recurring budget provided by 2018.	Prepare non salary needs of the district on the demand of head teachers for allocation in recurring budget			x				DEO
	Submit the recurring budget of the district for inclusion in the annual recurring budget			Х				DEO
All required physical facilities in schools provided and consumable facilities in	Prepare list of physical facilities required in schools		x	х				Head Teacher
schools replenished by 2018	Prepare a scheme along with estimated cost of the items included in the list	will be cost on the basis of study		Х				Head Teacher
	Submit the scheme along with the cost to the DOS	Part of the above consultancy will reflect design		Х	x	X	x	DEO
Learning environment and mentoring practices/approaches in all schools improved by December 2017.	Provide Training in techniques of mentoring/peers approach to the teachers by December 2017			Х				DEO/PITE

An effective and collaborative management practices introduced among teachers and head teachers in all schools by December 2017.	Conduct regular meetings of staff and head teachers in all schools.		x	Head Teacher
Budget for curricular and co-curricular activities provided to	Prepare budget for co- curricular activities		x	DEO/Head Teacher
schools by 2018	Submit the budget to DOS for inclusion in the SNE		x	DEO
Co-curricular activities conducted in schools on regular basis by December 2016.	Conduct awareness sessions for the teachers and head teachers about the importance of co- curricular activities	х		DEO/Head Teacher
	Prepare calendar of co- curricular activities in the school and submit to the DEO	Х		Head Teacher
	Establish school clubs to ensure co-curricular activities in the schools on perpetual basis	Х		Head Teacher
	Conduct teachers training for counseling and guidance at cluster level		x	DEO/PITE

		Conduct follow up of the impact of training at school level		Х		DEO/PITE
	Awareness campaign against corporal punishment conducted	Plan awareness against corporal punishment	 х			DEA/PTSMCs/EFOs
	by Dec, 2017.	Conduct awareness sessions with teachers, students, PTSMCs and parents for eradication of corporal punishment	Х			DEA/DEO/Head Teacher
		Teacher training in alternate disciplinary measures	х			DEO/PITE
	Eradication of corporal punishment from schools ensured by December 2017.	Monitoring to follow the instructions of the government for eradication of corporal punishment	Х	x		DEO/EFOs/Head Teacher
Counselling for students of middle to higher secondary	Counselling units developed at district level by December	Develop Counseling units at district level	Х			DEA/DEO

schools for better	2017.				
career choices	Head teachers trained in counseling by December 2017.	Training of head teachers		x	PITE/DOS/DEO
Ensure availability of functional Libraries and Laboratories in all schools	Libraries in schools containing books for all levels made functional and new libraries	Improve functionality of existing libraries		x	DEO/Head Teacher
	established (where needed) by December 2018.	Prepare a plan to establish new libraries in schools	х		DEO/DOS
		Prepare PC1 to establish new libraries in the schools and submit to DOS	х		DEO
		Prepare time table for the students and teachers to attend library on regular basis	Х		Head Teacher
	Laboratories in existing schools are made functional by December 2018.	Conduct survey to assess current functionality of laboratories in middle and high schools and prepare a list of equipment for underutilized laboratories	Х		DEO
		Develop a plan for enhanced functionality and usage	х		DEO/DOS
		Prepare proposal for establishing and equipping		x	DEO/DOS

laboratories in middle and high schools (where needed)				
Prepare SNE for creation of the post of laboratory assistants (where required) and recurring budget for maintenance		х		DEO
Submit the proposal and SNE to the DOS		х		DEO
Prepare training needs	as per study	X		DEO/Head Teacher

Annex 2.2	.1: Early	Childhood	Education
-----------	-----------	-----------	-----------

Purpose	Results	Activities	Cost (in			Timeframe	ļ		Responsible
			Million Pak Rs.)	2016-17	2017-18	2018-19	2019-20	2020-21	
Introduce Early Childhood Education in the district		Develop a mechanism to monitor implementation of ECE in public and private schools		х					DOS/ DEO
		Develop awareness raising program of ECE	No Cost	x					DOS/DEO
		Organize awareness session on ECE with DEA, DEG, EFOs, teachers, head teachers and PTSMCs	No Cost	x					DOS/DEO
	ECE introduced in at least 30% (171) existing schools by 2017.	Finalize criteria for selection of schools including the schools with available classrooms and not available classrooms			Х				DEO/DOS
		Identify 50% (86) primary schools with existing/available classrooms and 50% (85) for construction of new classes (60% boys & 40%			х				DEO/DOS

Purpose	Results	Activities	Cost (in			Timeframe			Responsible
			Million Pak Rs.)	2016-17	2017-18	2018-19	2019-20	2020-21	
		girls) for introduction of ECE.							
		Prepare and submit PC-1 to DOS		х					DEO/DOS
		Monitor the construction of ECE classrooms			x		x	x	DEO/DOS
	All new schools to have ECE set ups by 2018	Preparation of policy in coordination with Province			x				
	Teachers and other staff recruited by 2018.	Prepare SNE for the creation of the posts of teachers and non- teaching staff and submit to DOS			х	х	х		DEO
		Completing the recruitment process of teachers phase wise				x	Х		DEO/DOS
		Required teachers deployment				x	x	x	DEO/DOS

Purpose	Results	Activities	Cost (in			Timeframe			Responsible
			Million Pak Rs.)	2016-17	2017-18	2018-19	2019-20	2020-21	
	Training of teachers on ECE concepts organized by 2018.	Finalization of ECE training program in coordination with PITE and DOS <u>.</u>			x	x			DEO/DOS/PITE
		Nomination of teachers for the ECE training <u>.</u>			x	x			DEO
		Organize cluster based ECE teacher training program in collaboration with PITE and DOS.			x	х	х	x	DEO/PITE
		Training of LCs/ADEOs on ECE concepts.			x	x	x	x	DEO/PITE
	Community and parental	Nomination of resource persons and submission of list to PITE			x				DEO/DOS
	participation ensured in ECE by July 2017.	Preparation of Training plan			x				DEO /PITE
		Impart training to PTSMCs			x	x	x		DEO /PITE

Purpose	Results	Activities	Cost (in			Timeframe			Responsible
			Million Pak Rs.)	2016-17	2017-18	2018-19	2019-20	2020-21	
School health and nutrition services for ECE children	Health awareness extended to parents, teachers and students by 2018	Formulate committee including membership from Education, Health and social welfare department at district level		х					DEA/Edn Deptt
		Finalization of ToR of the committee	Minimal Cost		x				DEO/DEA
	Student health profile developed by 2018	Draft agreement for provision of basic health services to ECE children			x				DEO/Edn Deptt
		Conduct immunization, polio, de-worming drives, hand washing and hygiene campaigns in ECE schools.			x				DEO/DEA
ECE support and monitoring	EFOs trained in monitoring and mentoring of ECE teachers by 2018	Initiate mentoring and monitoring plans	Cover under In- Service Training		х	х	х		DEO/PITE

	Total	Year 1	Year 2	Year 3	Year 4	Year 5
Cost in Billions (Pak Rs.)						
Cost of Pakka Construction						
Salary cost of Teacher and Aya's						
Material Cost						
Training of Teachers						
Other capacity building costs (sys Streg)						
Total Cost ECE (Scale/NonScale Factor)						

Purpose	Results	Activities	Cost (in Million			Timeframe			Responsible
			Pak Rs.)	2016-17	2017-18	2018-19	2019-20	2020-21	
Capacitate the	DEA and DEG	Conduct orientation		Х					Edn
district to function	capacitated to	sessions for DEA and							deptt/DOS
effectively in the	function effectively by	DEG							
newly	2017								
decentralized									
framework	Function of District	Develop capacity of	Minimal Cost	х					DEA/DEO
	Education Offices	EFOs on functioning as							
	made as an effective	secretariat to DEG and							
	secretariats to DEA	DEA							
	and DEG by 2017								
	Functionality of	Capacity building of the			Х				DEO
	clusters made	cluster members							
	effective by 2017								
	Drawing and	Conduct training of							DEA/PITE
	Disbursing Officers	DDOs at cluster level			х				
	trained at the Cluster								
	Level by 2018								
Multi-stakeholder	Teachers' Association	Ensure active							DEO/DOS
involvement in	formally engaged in	participation of teacher							
improvement of	implementation of	association in DEG							
education in the	District Plan by Sep	meeting							
district	2016								
		Review mandate of							DEO/Edn
		teachers' associations							Deptt
		in a consultative							

## Annex 2.3: Governance and Management

Purpose	Results	Activities	Cost (in Million			Timeframe			Responsible
			Pak Rs.)	2016-17	2017-18	2018-19	2019-20	2020-21	
		process							
		Organize training							DOS/PITE
		program for teacher							
		association to build							
		capacity							
	Existing PTSMCs	Operationalize existing							DEA/DEO
	revitalized as per	PTSMCs							
	agreed framework by								
	December 2016								
		Impart training as per							DEO/PITE
		TORs contained in							
		Balochistan compulsory							
		Education Act 2014							
	657 PTSMCs formed	Formation of remaining							DOS/EFOs
	and strengthened on	and strengthening of							
	the basis of the	existing PTSMCs							
	framework by								
	December 2021.								
		Impart training as per							DEO/PITE
		TORs contained in							
		Balochistan compulsory							
		Education Act 2014							
	PTSMC Monitoring	Monitoring of PTSMCs							DEO/EFOs
	mechanism in place	on developed tools							
	by June 2018								

Purpose	Results	Activities	Cost (in Million			Timeframe			Responsible
			Pak Rs.)	2016-17	2017-18	2018-19	2019-20	2020-21	
Overall capacity development of District Education Offices	Recommendations of Capacity Development Plans developed in 2014 implemented by 2017	Capacity Development		x	х				DOS/DEO
	Capacity of managers built by March 2017	Develop training modules in accordance with JDs		x					PITE/DOS
		Impart training to all EFOs			х				PITE/DOS
Effective Planning and Management at District level by	Training imparted on use of data in Planning and	Prepare Training plan		x					DEO/EMIS
using data	Management by March 2017.	Impart training on data use			х				DEO/EMIS
Strengthening DEMIS to provide comprehensive	Availability of data of all institutions ensured with DEMIS	Set quality and quantity indicators through consultative process		x					DOS/EMISPPI U
qualitative data by Dec 2016 with analysis as per user needs	by Dec 2016	Training on collection of data on the basis of set indicators		х					DOS/EMIS/PPI U/DOC

Purpose	Results	Activities	Cost (in Million			Timeframe			Responsible
			Pak Rs.)	2016-17	2017-18	2018-19	2019-20	2020-21	
		Analyze the data for decision making Collating feedback to improve data quality			x	x x	X X	X X	DOS/EMIS/PPI U/DOC DOS/EMIS/PPI U/DOC
Effective monitoring and evaluation of district education development plans by District	District education offices effectively using the indicators given in District Education development Plan by	Develop All four levels of monitoring and evaluation including the input, process, output and outcome level indicators by Dec 2017			X				DOS/PPIU
Education Officers	2017.	Develop feedback mechanism by June 2018	Cost cover in above		x				DOS/PPIU
		Review structure approved by the Education Department and convey to the DEA by Dec 2017	As per the plan results of study and plan developed		x				DEA
More efficient Financial Management at	Optimum utilization of all available funds ensured by district	Conduct training for DDOs on PIFRA Rules by June 2016	Unit cost to be worked out in the result of the study		x				DEA/PITE
the district level	DDOs and check and balance mechanism in place through DEA by 2018.	Develop Check and balance mechanism	Cost to be worked in the above		x				DEO/cluster In charge
	Allocation and	Training of relevant				Х	Х	Х	

Purpose	Results	Activities	Cost (in Million Pak Rs.)	Timeframe					Responsible
				2016-17	2017-18	2018-19	2019-20	2020-21	
	expenditure of	staff							DEA/DEO
	finances made more transparent by 2018	Monthly updating the website				х	х	х	DEO/PITE
Effective School Management	Head teachers trained in school management by June 2017.	Impart training to Master Trainers (MT) through PITE by June 2017		x					DEO/PITE
	2017.	Impart training to head teachers with DEDP and School development plan by December 2017			х				DEO/PITE
	School based planning and budgeting ensured by December	Prepare school development plan and update annually		х					Head Teacher/EFOs
	2017.	Submit the plan to DEO for approval		х					Head Teacher
Establishment of Linkages with madrassas and private schools	Policy of linkages with madrassas communicated by the province implemented	Implement the policy framework in letter and spirit	Minimal Cost		X				DEA/DEG
Introducing Gender balanced	Gender awareness campaign introduced	Develop a gender awareness campaign to		х					PTSMCs/DEA
management approach in	by December 2017	sensitize the communities including							PTSMCs/DEO

Purpose	Results	Activities	Cost (in Million Pak Rs.)	Timeframe					Responsible
				2016-17	2017-18	2018-19	2019-20	2020-21	
district		teachers							
management		Capacity building of females on gender awareness			x	x	X		DEO/DOS
	Special facilities provided to female workers in offices by December 2017	Assess Needs	Part of Monitoring		Х				DEO
		Plan and submit the proposals to the department			x				DEO
	Day care centres established for female officials by December 2017	Assess Needs		х					DEO
		Plan and submit proposals to the department		x					DEO/DOS
		Provide facilities in day care centres			x				DEO/DOS